

18 mars 2024 NOTICE TECHNIQUE

PROJECTION EN SIEGES DU PARLEMENT EUROPEEN – VOLET FRANCAIS



ARTICLE 2 – INFORMATIONS GENERALES

Organisme ayant réalisé le sondage	IPSOS
 Commanditaires du sondage 	Euronews
■ Nombre de personnes interrogées	2 000 personnes inscrites sur les listes électorales constituant un échantillon représentatif de la population Française âgée de 18 ans et plus (dont 902 certaines d'aller voter et exprimant une intention de vote).
 Dates de réalisation des interviews 	Du 1 ^{er} au 4 mars 2024
■ Date de diffusion prévue	Le 19 mars 2024 à 22h sur Euronews et sur Ipsos.fr
Questionnaire	Présenté intégralement dans le rapport d'étude ci-après

PRÉCISIONS SUR L'INTERVALLE DE CONFIANCE

L'intervalle de confiance (appelé aussi marge d'erreur) est l'intervalle dans lequel se trouve la valeur recherchée avec une probabilité fixée (le niveau de confiance). L'amplitude de cet intervalle dépend du niveau de confiance, de la valeur observée et de la taille de l'échantillon. Le calcul n'est justifié que pour les sondages aléatoires. Il ne peut pas être déterminé dans le cas de sondages par quotas mais on considère qu'il est proche de celui des sondages aléatoires.

							ONFIAN fiance de				
	SCORES OBTENUS (P)										
Taille d'échantilloi (N)	n 2 ou 98%	5% ou 95%	10% ou 90%	15% ou 85%	20% ou 80%	25% ou 75%	30% ou 70%	35% ou 65%	40% ou 60%	45% ou 55%	50%
500	1,2	1,9	2,6	3,1	3,5	3,6	3,8	4,0	4,3	4,4	4,4
800	1,0	1,5	2,1	2,5	2,8	2,9	3,0	3,2	3,4	3,4	3,5
902*	0,9	1,4	2,0	2,3	2,6	2,8	3,0	3,1	3,2	3,2	3,3
1 000	0,9	1,4	1,9	2,2	2,5	2,6	2,7	2,8	3,0	3,1	3,1
1 200	0,8	1,2	1,7	2,0	2,3	2,3	2,4	2,6	2,8	2,8	2,8
1 400	0,7	1,1	1,6	1,9	2,1	2,3	2,4	2,5	2,6	2,6	2,6
1 500	0,7	1,1	1,5	1,8	2,0	2,1	2,2	2,3	2,5	2,5	2,5
1 800	0,6	1,0	1,4	1,6	1,8	1,9	2,0	2,1	2,3	2,3	2,3
2 000**	0,6	1,0	1,3	1,6	1,8	1,8	1,9	2,0	2,1	2,2	2,2

Note de lecture : pour un échantillon de 902 personnes (Base intentions de vote européennes), si le score mesuré est de 20%, il y a 95% de chances pour que la valeur réelle se situe aujourd'hui entre 19% et 21% (plus ou moins 2,6 points).

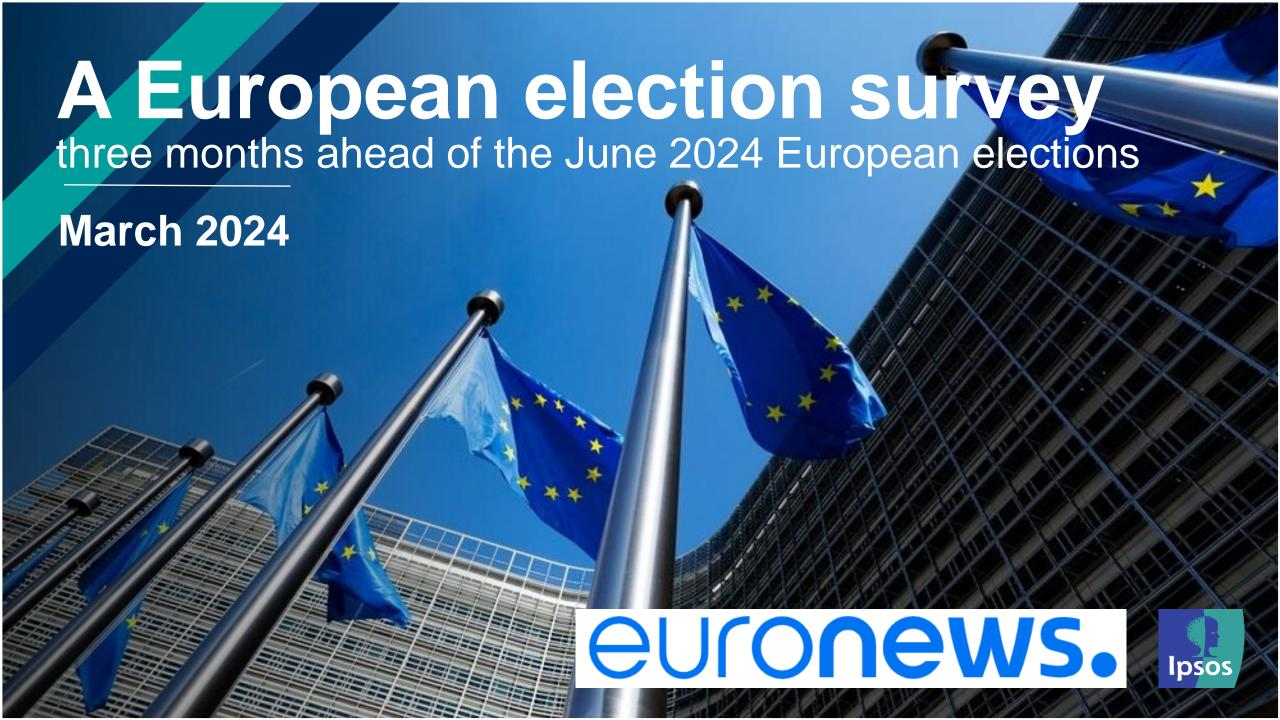


^{*} Base intentions de vote pour les élections européennes de 2024 : certains d'aller voter ayant exprimé une intention de vote (n = 902)

^{**} Base ensemble (questions d'opinion / n = 2 000)

ARTICLE 3 – INFORMATIONS GENERALES

Objet du sondage	Projection en sièges du parlement européen et questions d'opinion – Volet Français				
■ Echantillon interrogé	2 000 personnes inscrites sur les listes électorales, constituant un échanti représentatif de la population Française âgée de 18 ans et plus. Méthode des quotas : sexe, âge, profession de la personne interrogée, catégorie d'agglomération et région.				
Mode de recueil	On-line, via l'Access Panel d'Ipsos				
■ Taux de non réponse	Le taux de non réponse (lorsqu'il est supérieur à 0) est présenté pour chaque question dans le rapport ci-après.				
 Gratification des personnes interrogées 	Chaque répondant a obtenu des points cumulables pour une valeur inférieure à 1 euro.				
Critères de redressement	Le redressement a été effectué à partir de la structure sociodémographique de la population Française de 18 ans et plus (sexe, âge, catégorie socioprofessionnelle de la personne interrogée, catégorie d'agglomération et région) et du souvenir de vote au 1 ^{er} tour de l'élection présidentielle de 2022.				



CONTENTS

The projected composition of the next European	p. 4
Parliament	
	p. 12
Voting intentions by country	
Europeans' perception of the European Union and its action	p. 31
Europeans perception of the European hand as action	
Appendix	p. 73



KEY FINDINGS

A rise, but no wave

The radical right would make significant progress, gaining more than one-fifth of MEPs for the first time - but the extent of its increase would vary greatly from country to country.

A well-liked EU, a little-known Commission?

While almost two-thirds of Europeans believe their country benefits from being in the European Union, only 37% have a good opinion of the European Commission's actions.

Still the European "grand coalition"?

Only a coalition between the conservatives, social democrats and liberals could have a stable majority - although alternative ad hoc majorities could be found on some legislation.

#5 A mixed performance

While citizens tend to approve of the UE's record in the fight against Covid, they are more split on its action on Ukrainian and environmental issues, and dissatisfied on immigration. #3 Many uncertainties

However, this projection is subject to a number of unknown factors, including the attitude of MEPs from the Non-Inscrits group, and changes in groups after the elections.

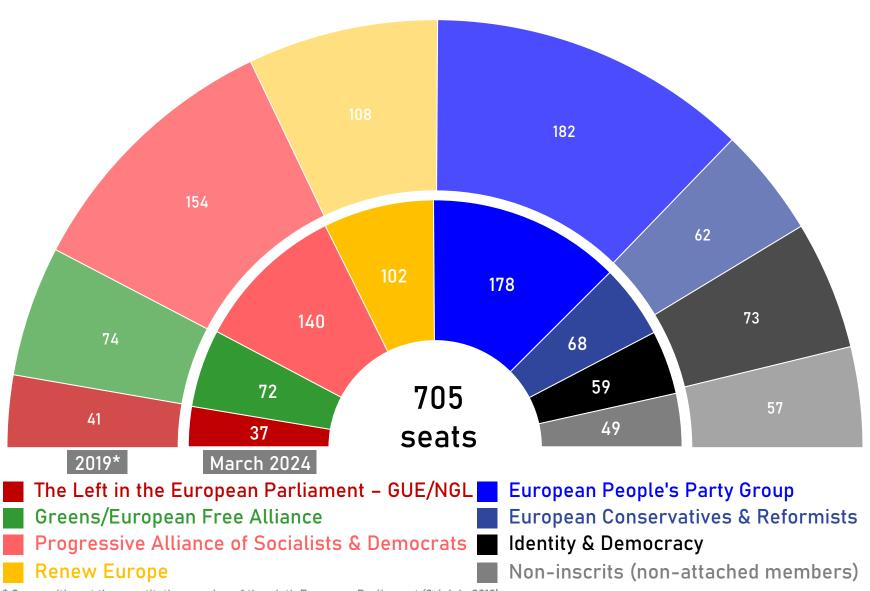
Rising prices remain a priority for Europeans

A majority of Europeans believe that social issues (combating rising prices, reducing social inequalities) should be Europe's priority, ahead of immigration and the environment.

The projected composition of the next European Parliament



THE EVOLUTION OF THE COMPOSITION OF THE EU PARLIAMENT SINCE 2019



^{*} Composition at the constitutive session of the ninth European Parliament (2nd July 2019) ©lpsos—Euronews : Elections europeennes — Mars 2024

The composition of the European Parliament has significantly changed between the June 2019 election and today. The number of MEPs has decreased overall: the Brexit in June 2020 reduced the number of seats from 751 to 705, and the reapportionment in June 2023 means that we will elect 720 MEPs in June.

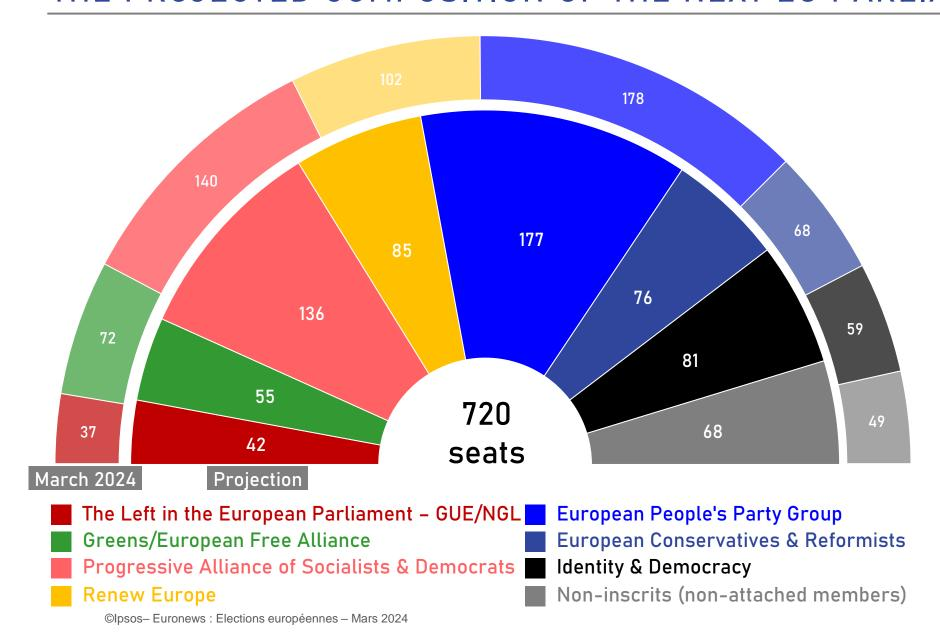
Two groups also lost a significant number of MEPs in 5 years:

- the radical right ID group, notably due to the transfer of some Lega and RN MEPs to Fratelli d'Italia and Reconquête respectively as well as the change of group for the Finns Party, who joined the ECR group;
- and the S&D group, mainly as a result of the withdrawal of the British Labour MEPs and the suspension of the Slovak SMER.





THE PROJECTED COMPOSITION OF THE NEXT EU PARLIAMENT



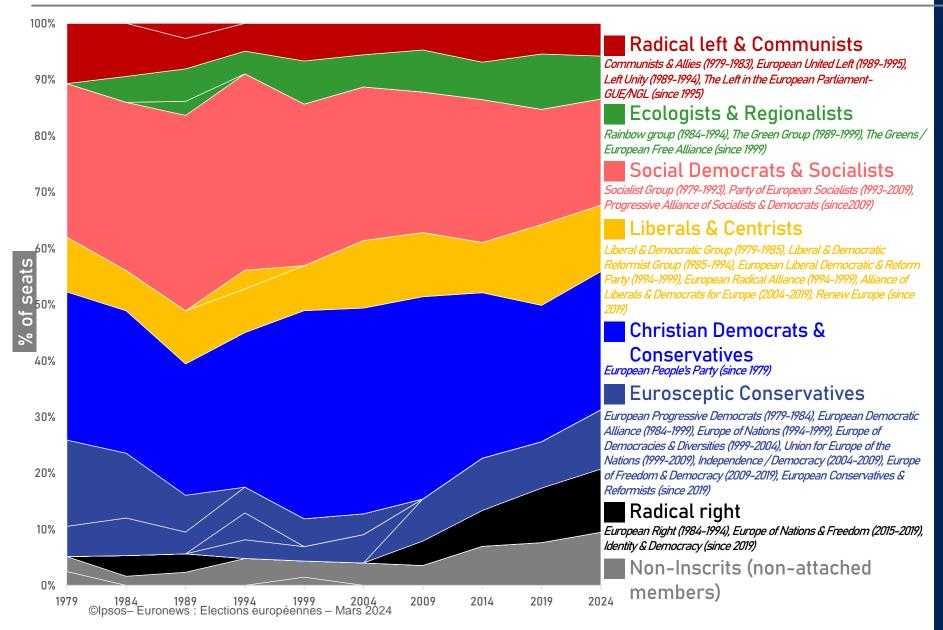
Our projection shows that the ID group is likely to be significantly strengthened after next June's elections: it would obtain 81 MEPs, virtually tied for third place with the Renew group (85 MEPs, down significantly) and the ECR group (76 MEPs, up slightly). Alongside the Renew group, the other group that would see its number of MPs significantly reduced is the Greens/EFA group (55 MEPs). The other groups would be maintaining their positions (EPP, S&D) or rising very slightly (The Left).

Generally speaking, while our projection does point to a clear increase in the number of MEPs for the two radical right-wing groups (ECR and ID) in the European Parliament, there is no wave in their favor.





THE EVOLUTION OF THE COMPOSITION OF THE EU PARLIAMENT

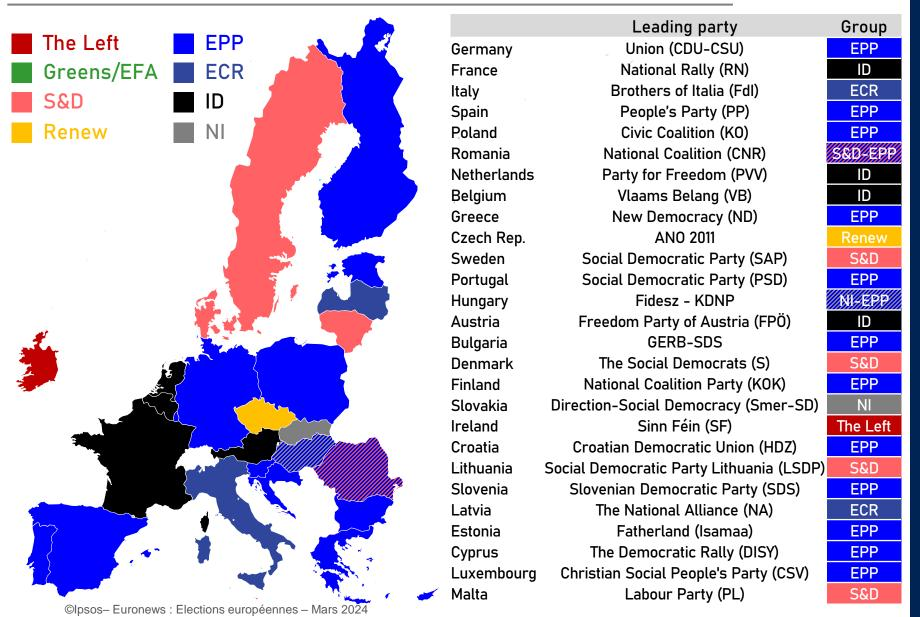


The radical right's progression at European level is clear in the long term. While MEPs from right-wing eurosceptic and far-right groups accounted for just 8.7% of all MEPs 20 years ago, this figure rose steadily after the 2009 (11.8%), 2014 (15.7%) and 2019 (18%) elections. Our projection shows that this year, for the first time, they could represent more than a fifth (21.8%) of the members of the European Parliament.

The two major losers of are the EPP (Christian democrats and Conservatives) and S&D (Social democrats) groups. The former, which represented 36.6% of the MEPs in 2004, is expected to represent only 24.6% after the June elections. As for the Social Democrats, they would go from 27.3% to 18.9% of the seats in 20 years.



THE LEADING POLITICAL PARTY BY COUNTRY



Leading in terms of seats in the European Parliament according to our projection, the EPP group would also come first in the largest number of countries of the European Union: 12 out of 27, including large countries such as Germany, Spain or Poland. Although it would clearly comes in second in terms of MEPs, the S&D group would only dominate in 4 countries, notably in Northern Europe. The ID group would do just as well by coming first in 4 countries, including France. If the other radical-right group (ECR) only comes first in two countries, Italy would be among them. The Renew and Left groups would only come first in one country each, and the Green/EFA group in none.





THE DETAILED SEATS PROJECTION BY COUNTRY

Country	Total number of MEPs	The Left	Greens/ EFA	S&D	Renew	EPP	ECR	ID	NI
Germany	96	5 =	15 -10	16 =	7 =	28 -2	0 -1	15 +6	10 +7
France	81	6 =	7 -5	11 +4	17 -6	7 -1	5 +4	28 +10	0 -4
Italy	76	2+2	2 -1	17 +1	0 -4	8 -4	24 +14	7 -16	16 +8
Spain	61	5 -1	4 +1	19 -2	1-8	25 +12	6 +2	0 =	1-2
Poland	53	0 =	0 -1	4 -3	5 +4	21+5	16 -11	0 =	7 +7
Romania	33	0 =	0 -1	10 +1	4 -3	8 -6	8 +7	2+2	1=
Netherlands	31	2+1	5 +2	3 -3	7 =	5 -1	0 -5	9 +9	0 -1
Belgium	22	3+2	2 -1	4+2	4 =	3 -1	3=	3 =	0 -1
Greece	21	5 +1	0 -1	3+2	0 -1	8 +1	2+1	0 =	3 -3
Czech Rep.	21	1=	3 =	0 -1	7 +2	5 =	3 -1	2 +1	0 -1
Sweden	21	2+1	2 -1	6 +1	2 -1	5 -1	4 +1	0 =	0 =
Portugal	21	1-3	0 -1	8 -1	1+1	8 +1	0 =	3+3	0 =
Hungary	21	0 =	0 =	4 -1	2 =	1=	0 =	0 =	14 +1
Austria	20	0 =	3 =	5 =	2+1	4 - 3	0 =	6+3	0 =
Bulgaria	17	0 =	0 =	2 -3	5 +2	6 -1	0 -2	3+3	1+1
Denmark	15	1=	2 =	4 +1	4 -2	3+2	0 =	0 -1	1+1
Finland	15	1=	1-2	4+2	2 -1	4 +1	3 +1	0 =	0 =
Slovakia	15	0 =	0 =	0 -1	5 +1	2 -2	0 -1	0 =	8 +4
Ireland	14	5 +1	1-1	1+1	3 +1	4 -1	0 =	0 =	0 =
Croatia	12	0 =	2+2	3 -1	0 -1	5 +1	0 -1	1+1	1-1
Lithuania	11	0 =	4+2	3+1	1=	2 -2	0 -1	0 =	1=
Slovenia	9	1+1	0 =	1-1	2=	5 +1	0 =	0 =	0 =
Latvia	9	0 =	1+1	1-1	1=	1-2	2+1	0 =	3 +2
Estonia	7	0 =	0 =	1-1	2-1	2+1	0 =	2 +1	0 =
Cyprus	6	2 =	0 =	1-1	0 =	2 =	0 =	0 =	1+1
Luxembourg	6	0 =	1=	2+1	1-1	2=	0 =	0 =	0 =
Malta	6	0 =	0=	3 -1	0=	3+1	0 =	0 =	0 =

^{*} Evolution compared to the present composition of the EU Parliament (March 2024)

©lpsos– Euronews': Elections europeennes – Mars 2024

The country-by-country breakdown of our projection shows significant shifts within the European right: while in most countries, the radical right is growing at the expense of the EPP group, in some countries, such as Poland, the trend is the opposite. In Spain, the conservatives (PP) are making progress, but so are the radicals (Vox). In Italy, transfers are taking place within the radical right: the Lega is seeing a large proportion of its 2019 electorate vote for Fratelli d'Italia this year.

Also noteworthy is the significant decline of the Green parties in Germany and France (-10 and -5 seats), which partly explains the fall of the Greens/EFA group in our projection.



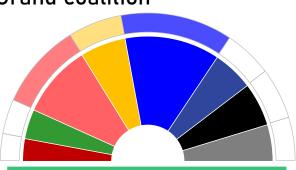


THE POTENTIAL COALITIONS IN THE NEXT EU PARLIAMENT

Super grand coalition

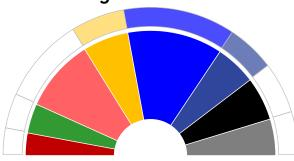
This coalition would have 453 seats out of 720, which represents a majority (62.9% of the seats).

Grand coalition



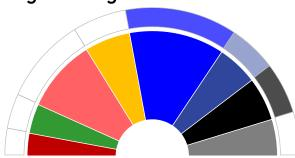
This coalition would have 398 seats out of 720, which represents a majority (55,3% of the seats).

Center-right coalition



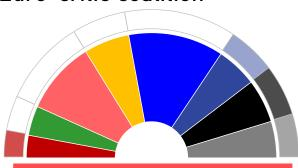
This coalition would have 338 seats out of 720, which represents a minority (46,9% of the seats).

Right-wing coalition



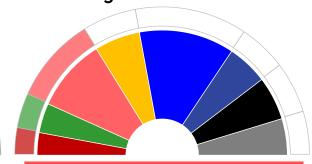
This coalition would have 334 seats out of 720, which represents a minority (46,4% of the seats).

Euro-critic coalition



This coalition would have 267 seats out of 720, which represents a minority (37,1% of the seats).

Left-wing coalition



This coalition would have 233 seats out of 720, which represents a minority (32,4% of the seats).

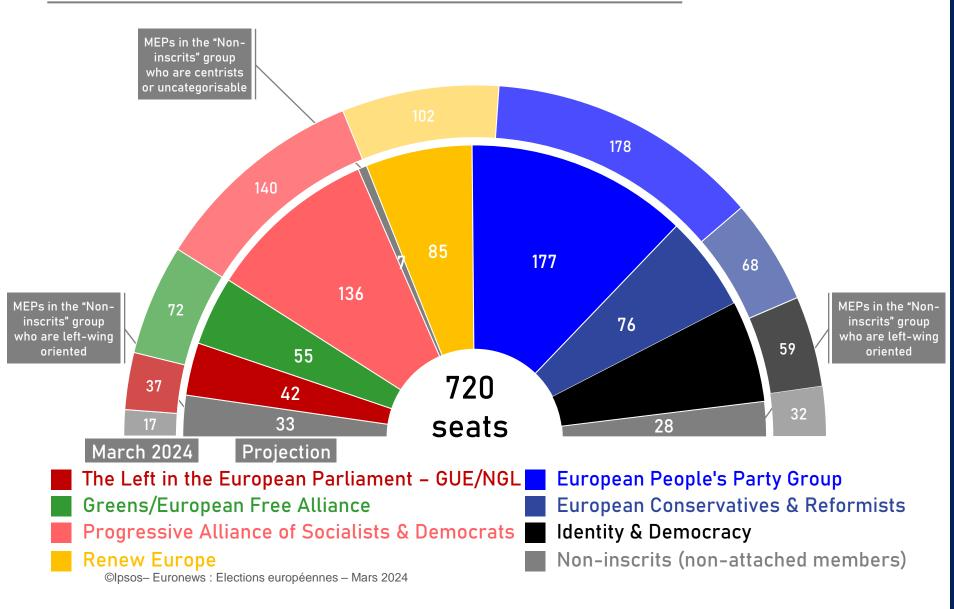
While European institutions do not operate according to the majoritarian logic usual in parliamentary democracies, it is nonetheless interesting to see what types of alliances between groups in the European Parliament could have a majority.

Our projection shows that only coalitions including the EPP, S&D, and Renew groups would have a majority of seats. Rightwing coalitions (EPP, ID, ECR), Euro-critic coalitions (ID, ECR, NI, The Left) or even left-wing coalitions (S&D, Greens/EFA, The Left) would not be enough to pass bills.

In any case, the EPP and Renew groups will be decisive in shaping majorities in the next Parliament.



THE PROJECTION INCLUDING A LEFT / RIGHT CLASSIFIC ATION OF THE PARTIES IN THE NON-INSCRITS GROUP



Beyond the margins of error associated with election polls and the fact that this projection was made 3 months before the election, many uncertainties remain.

One of the main ones concerns the 68 MEPs in the Non-Inscrits group, who could tip the balance in many close votes. They are ideologically balanced: 33 are members of leftwing parties, 28 of right-wing parties, and 7 are either centrist or from non-classifiable parties. If we add the right-leaning Non-Inscrits to the members of the EPP, ECR and ID groups, we get a very narrow majority: 362 MEP's out of 720. However, we can also see that the ideological distinction between members of the Non-Inscrits group makes the progression of the right less psignificant, as incumbent non-attached MEPs currently lean clearly to the right.



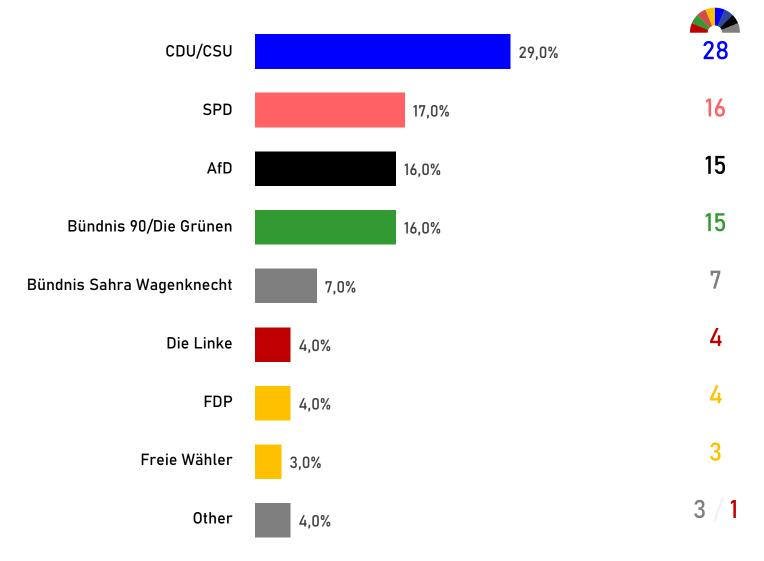


The projected composition of the next European Parliament



VOTING INTENTIONS AND SEAT PROJECTIONS - GERMANY

Question: If the European elections were held next Sunday, which of the following lists would you be most likely to vote for?

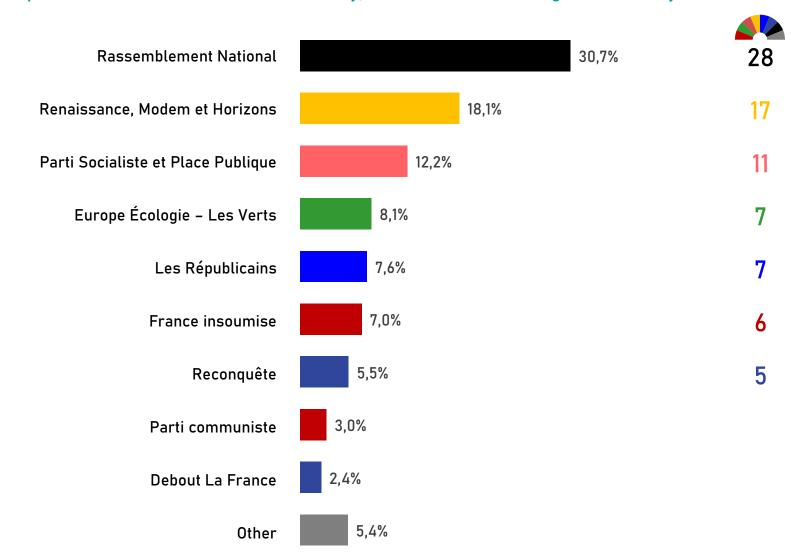




VOTING INTENTIONS AND SEAT PROJECTIONS - FRANCE



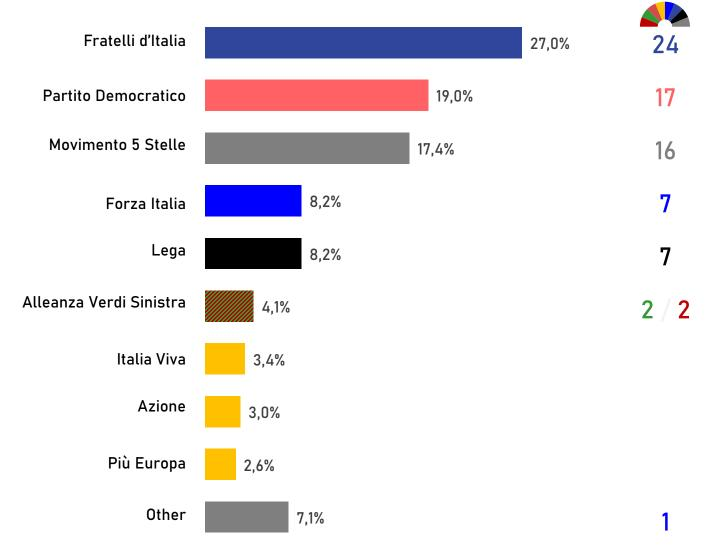
Question: If the European elections were held next Sunday, which of the following lists would you be most likely to vote for?



VOTING INTENTIONS AND SEAT PROJECTIONS - ITALY



Question: If the European elections were held next Sunday, which of the following lists would you be most likely to vote for?

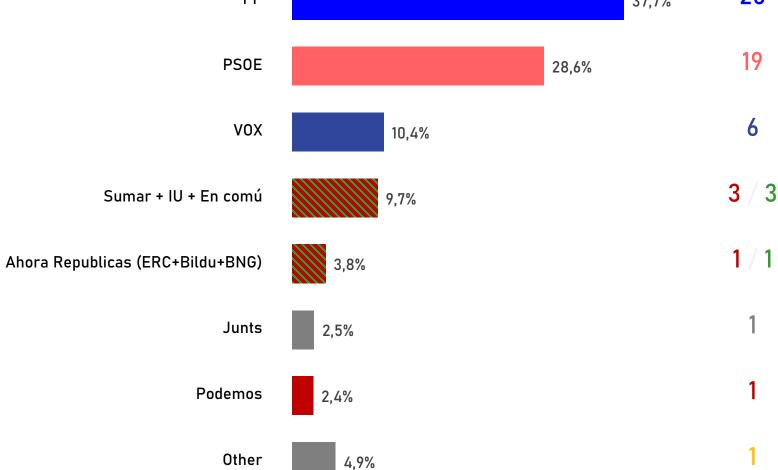


VOTING INTENTIONS AND SEAT PROJECTIONS - SPAIN

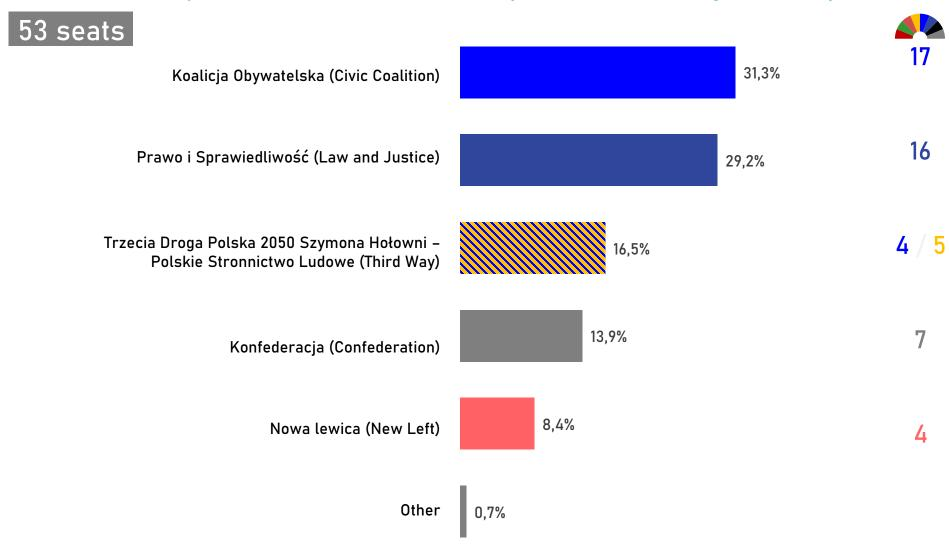


Question: If the European elections were held next Sunday, which of the following lists would you be most likely to vote for?

61 seats
PP 37,7% 25



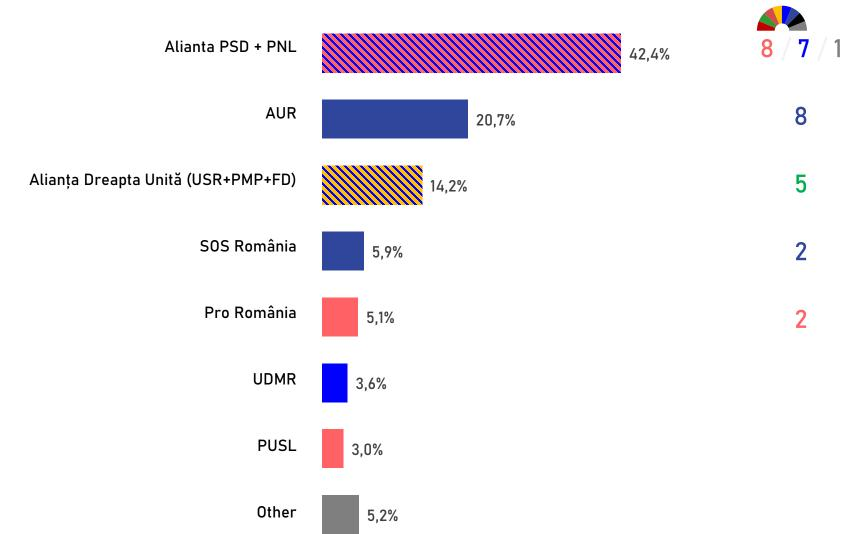
VOTING INTENTIONS AND SEAT PROJECTIONS - POLAND



VOTING INTENTIONS AND SEAT PROJECTIONS - ROMANIA

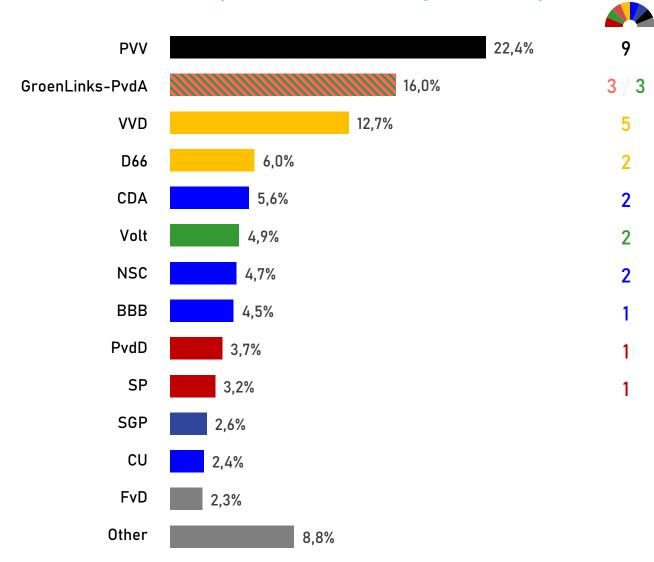


Question: If the European elections were held next Sunday, which of the following lists would you be most likely to vote for?



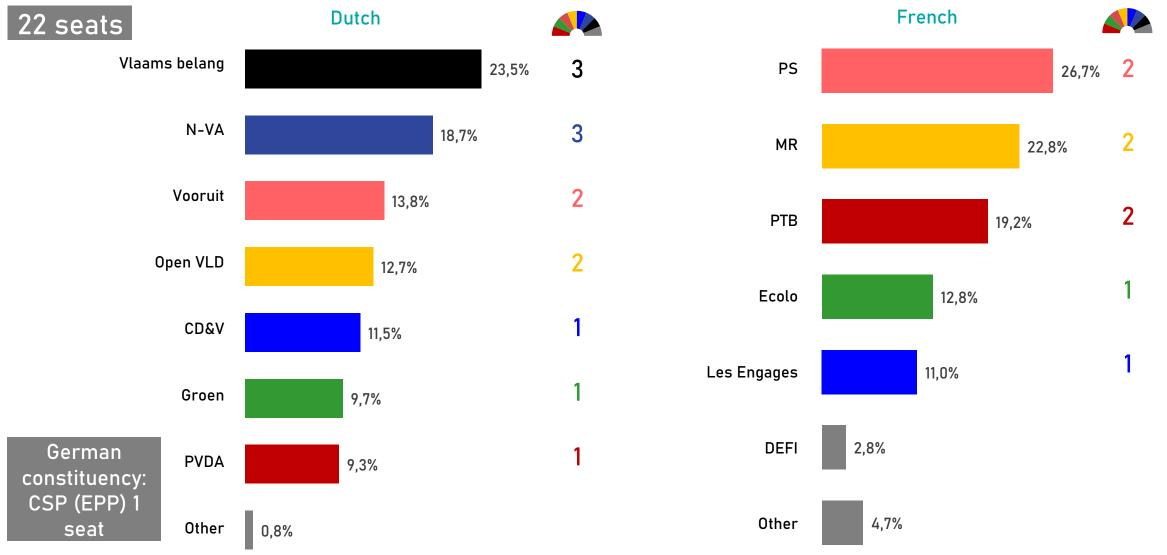
VOTING INTENTIONS AND SEAT PROJECTIONS - NETHERLANDS

Question: If the European elections were held next Sunday, which of the following lists would you be most likely to vote for?



VOTING INTENTIONS AND SEAT PROJECTIONS - BELGIUM

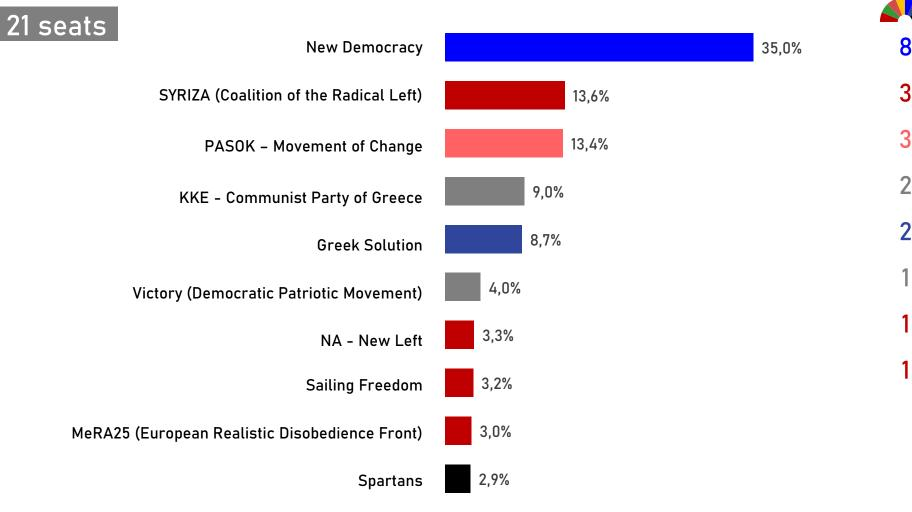




VOTING INTENTIONS AND SEAT PROJECTIONS - GREECE



Question: If the European elections were held next Sunday, which of the following lists would you be most likely to vote for?



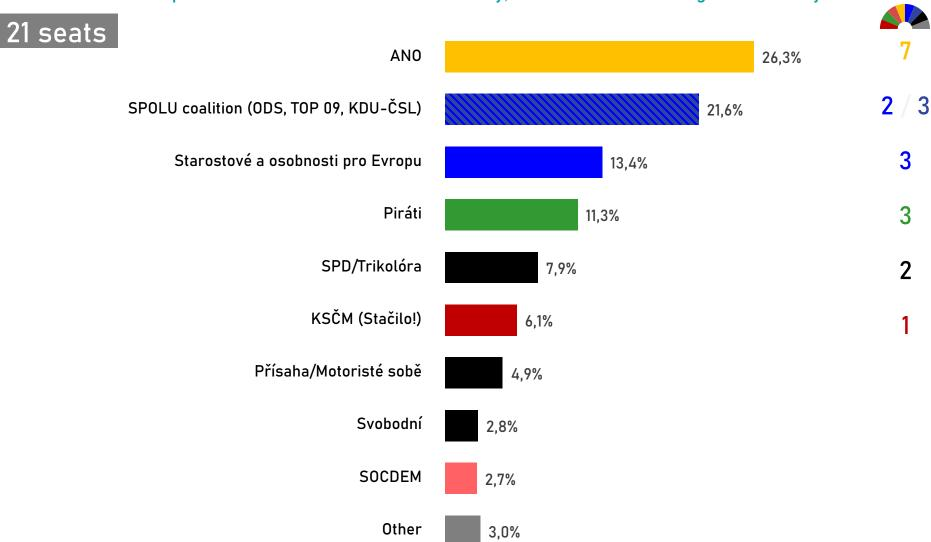
3,9%

Other



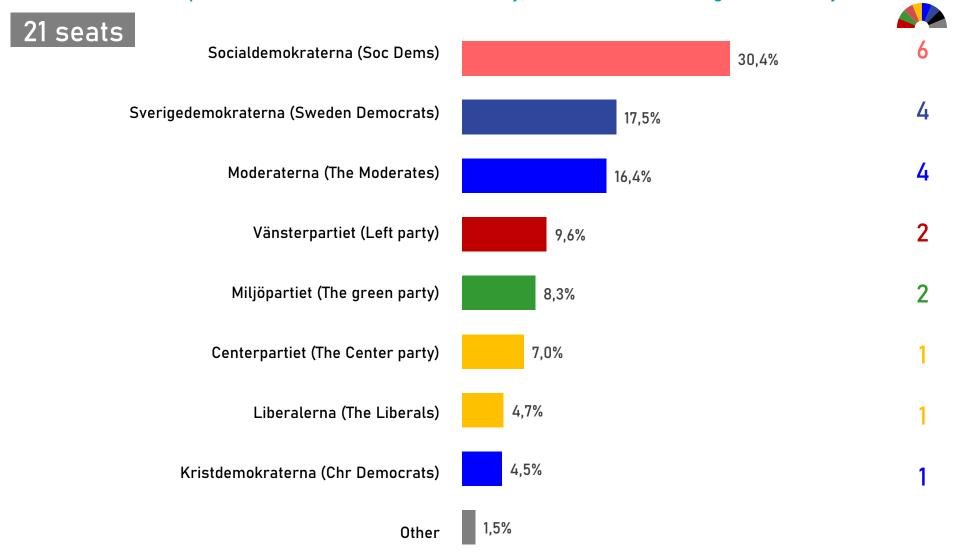
VOTING INTENTIONS AND SEAT PROJECTIONS - CZECH REPUBLIC





VOTING INTENTIONS AND SEAT PROJECTIONS - SWEDEN





VOTING INTENTIONS AND SEAT PROJECTIONS - PORTUGAL

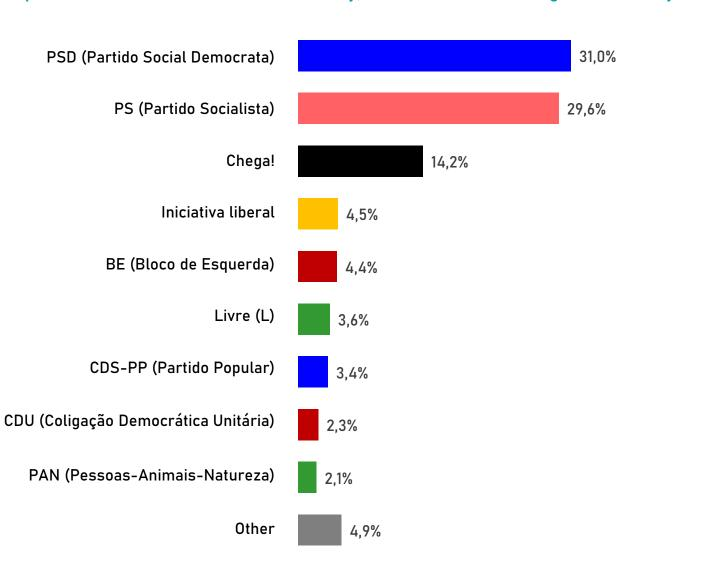


8

8

3







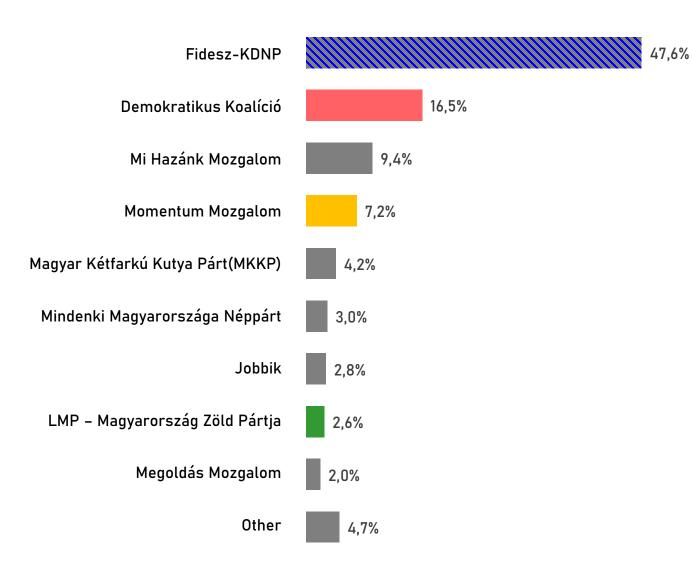
VOTING INTENTIONS AND SEAT PROJECTIONS - HUNGARY



12 / 1

4

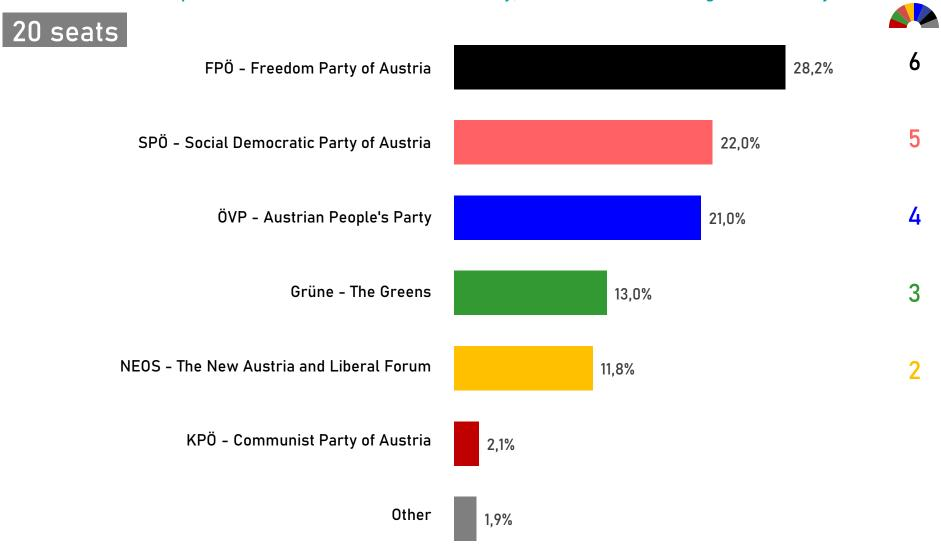






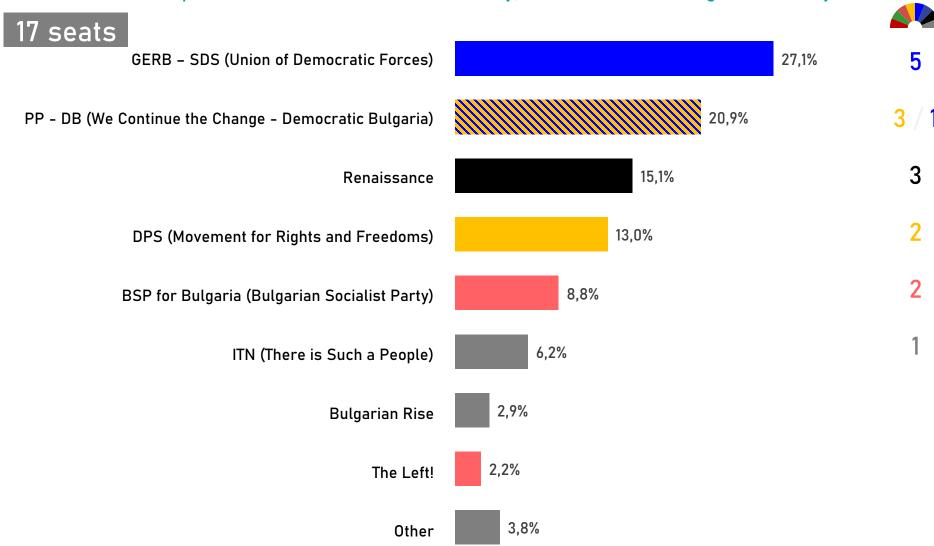
VOTING INTENTIONS AND SEAT PROJECTIONS - AUSTRIA





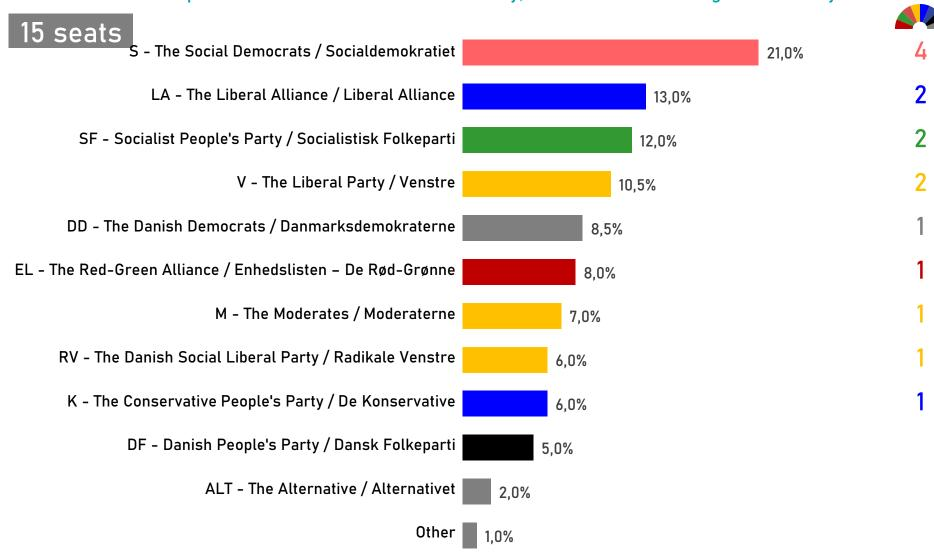
VOTING INTENTIONS AND SEAT PROJECTIONS - BULGARIA





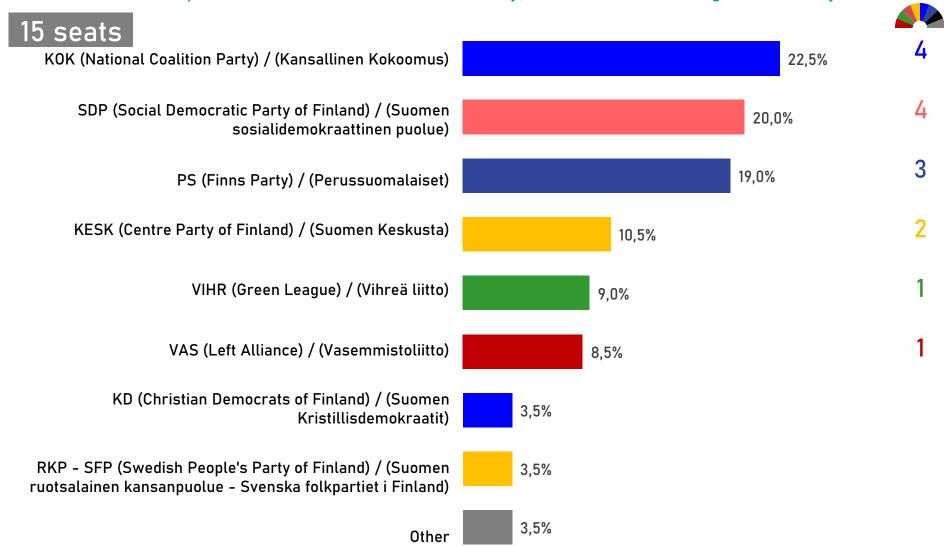
VOTING INTENTIONS AND SEAT PROJECTIONS - DENMARK





VOTING INTENTIONS AND SEAT PROJECTIONS - FINLAND

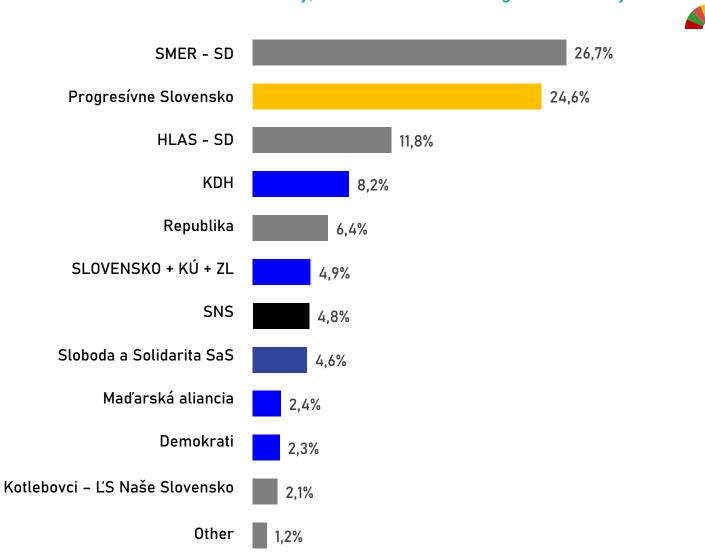




VOTING INTENTIONS AND SEAT PROJECTIONS - SLOVAKIA



Question: If the European elections were held next Sunday, which of the following lists would you be most likely to vote for?



Europeans' perception of the European Union and its action

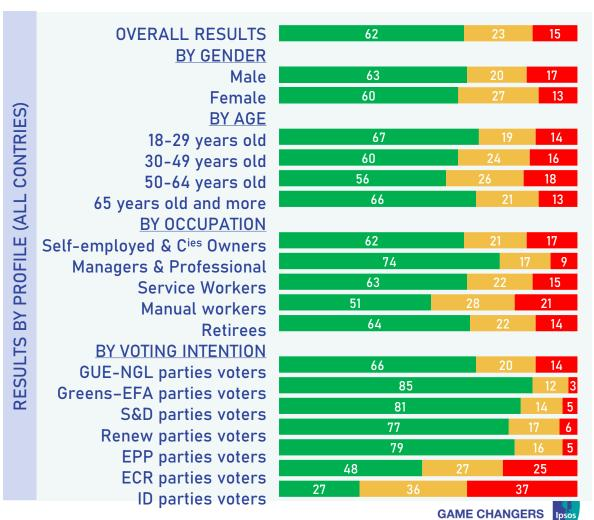


OPINION ON THE BENEFITS OF EU MEMBERSHIP

Question: Would you say that <country surveyed>'s membership of the European union is generally a good thing or a bad thing? (Question asked to the entire sample)

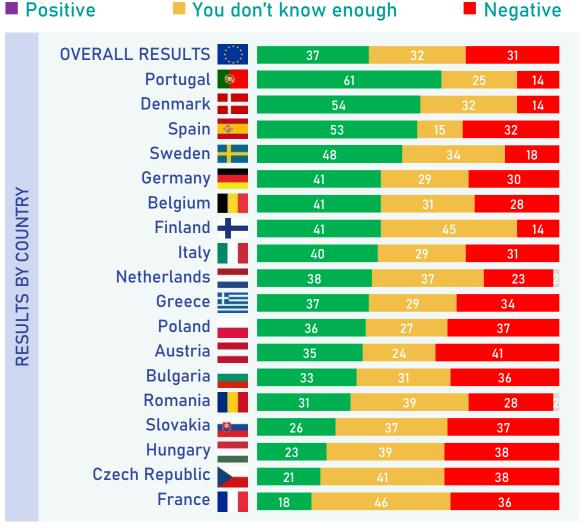
■ A good thing ■ Neither a good nor a bad thing ■ A bad thing ■ (Did not answer)

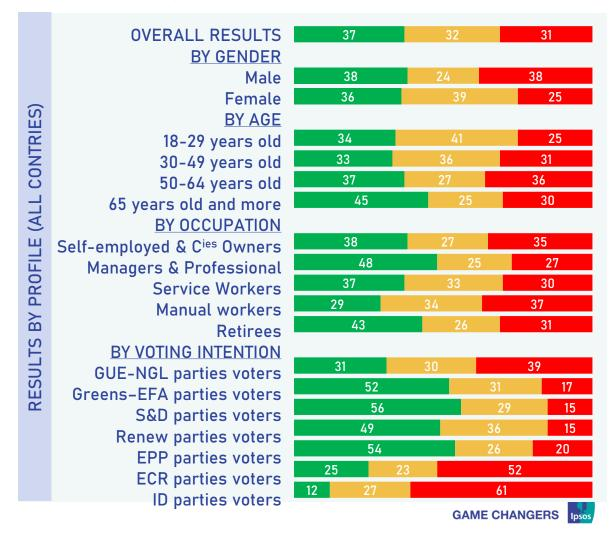




OPINION ON THE WORK OF THE EUROPEAN COMMISSION

Question: Do you have a positive or negative opinion of the work of the European Commission, currently led by Ursula Von der Leyen? (Question asked to the entire sample)

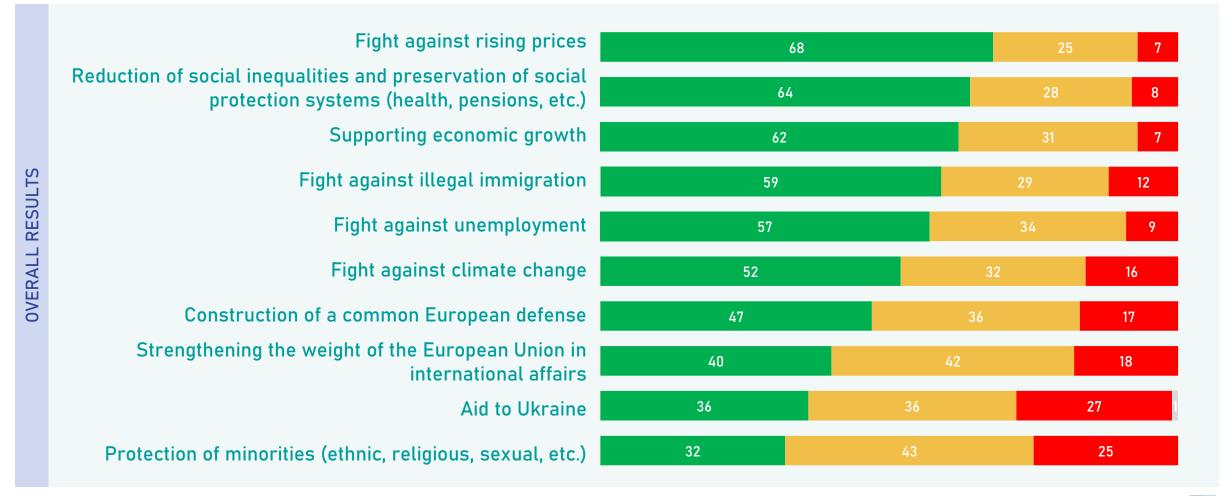




THE PRIORITY THE EU SHOULD GIVE TO DIFFERENT ISSUES

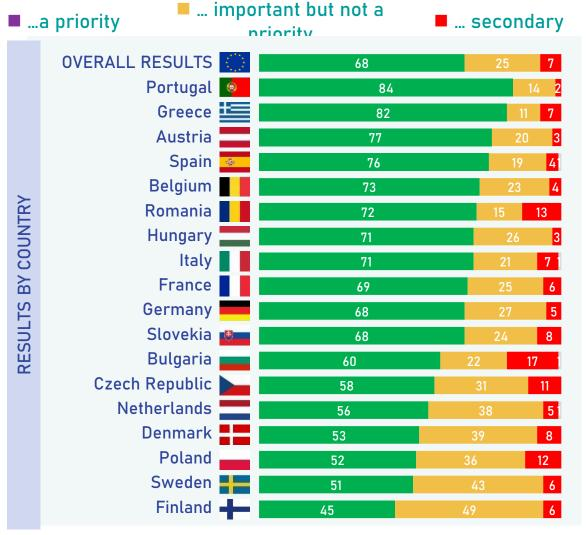
Question: For each of the following issues concerning the European Union, would you say it is...? (Question asked to the entire sample)

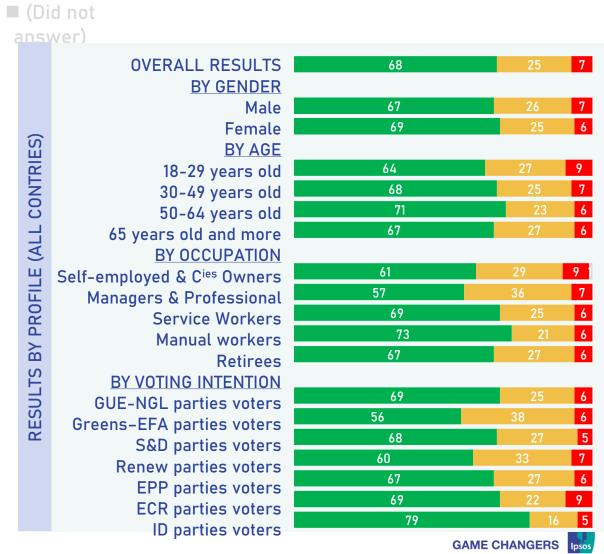
■ ...a priority ■ ... important but not a priority ■ ... secondary answer)



THE IMPORTANCE OF THE FIGHT AGAINST RISING PRICES

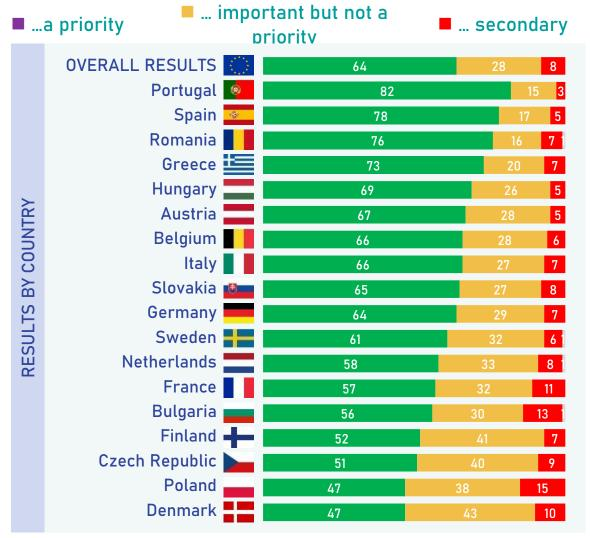
Question: For each of the following issues concerning the European Union, would you say it is...? (Question asked to the entire sample) Fight against rising prices

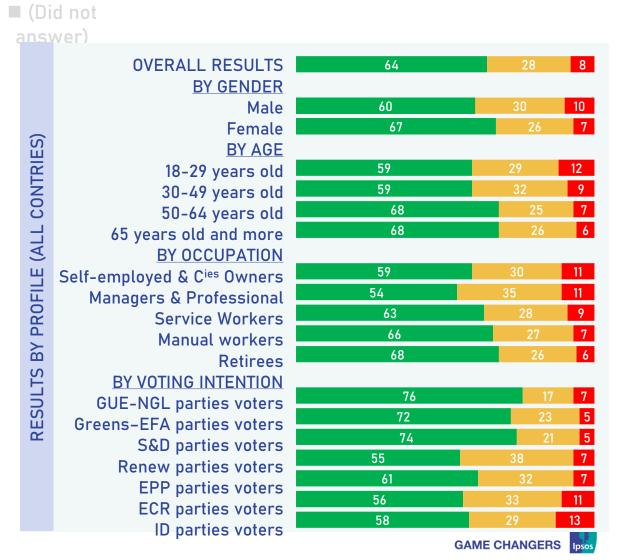




THE IMPORTANCE OF THE REDUCTION OF SOCIAL INEQUALITIES

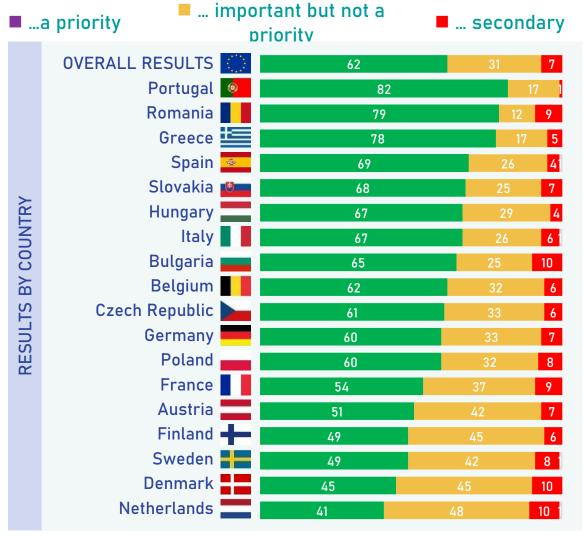
Question: For each of the following issues concerning the European Union, would you say it is...? (Question asked to the entire sample) Reduction of social inequalities and preservation of social protection systems (health, pensions, etc.)

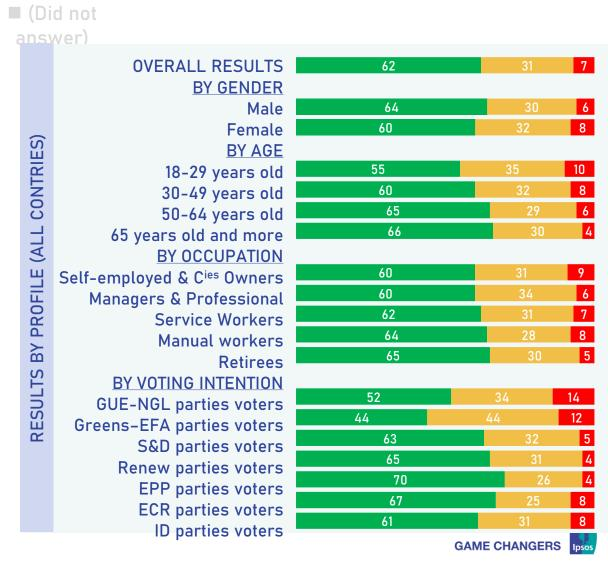




THE IMPORTANCE OF SUPPORTING ECONOMIC GROWTH

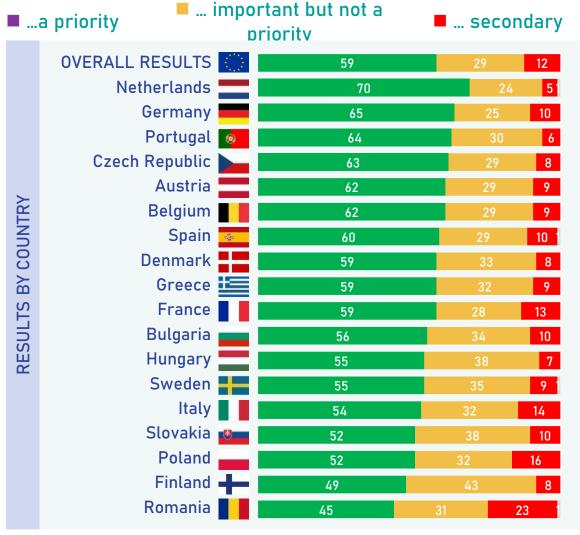
Question: For each of the following issues concerning the European Union, would you say it is...? (Question asked to the entire sample) Supporting economic growth

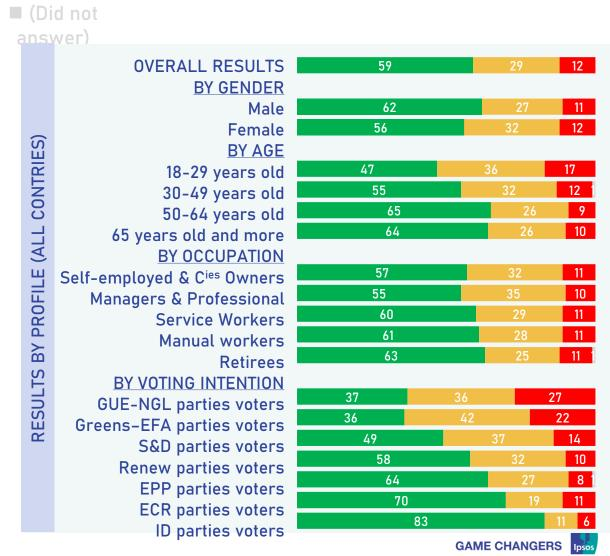




THE IMPORTANCE OF THE FIGHT AGAINST ILLEGAL IMMIGRATION

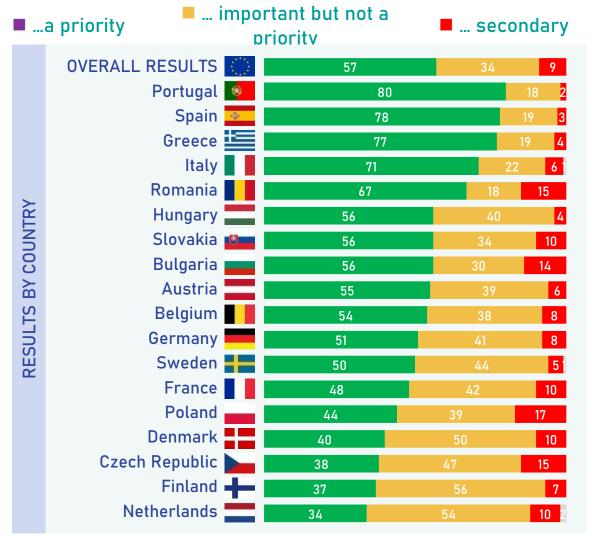
Question : For each of the following issues concerning the European Union, would you say it is...? (Question asked to the entire sample) Fight against illegal immigration

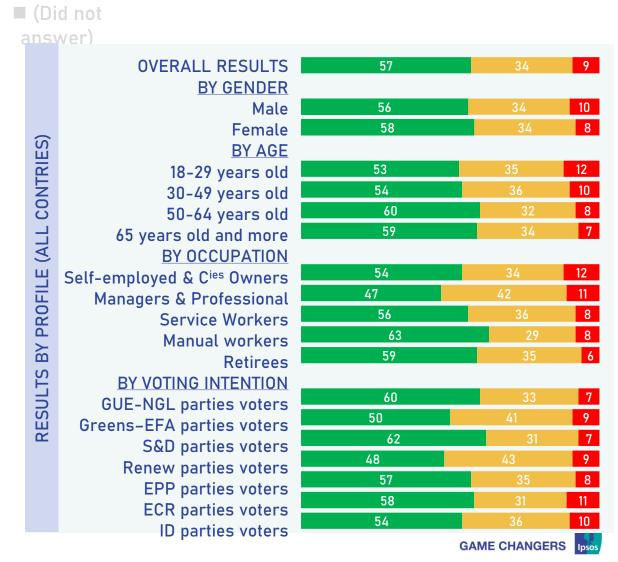




THE IMPORTANCE OF THE FIGHT AGAINST UNEMPLOYMENT

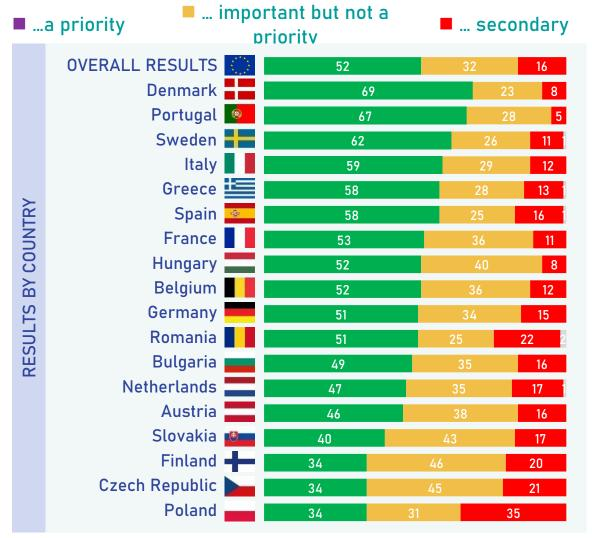
Question: For each of the following issues concerning the European Union, would you say it is...? (Question asked to the entire sample) Fight against unemployment

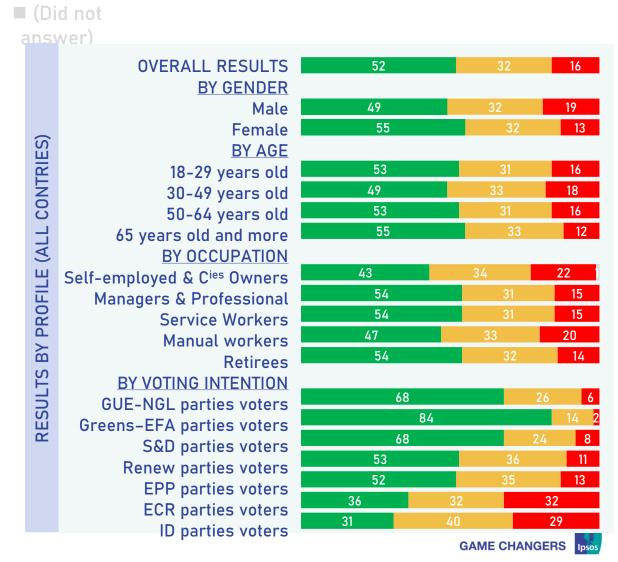




THE IMPORTANCE OF THE FIGHT AGAINST CLIMATE CHANGE

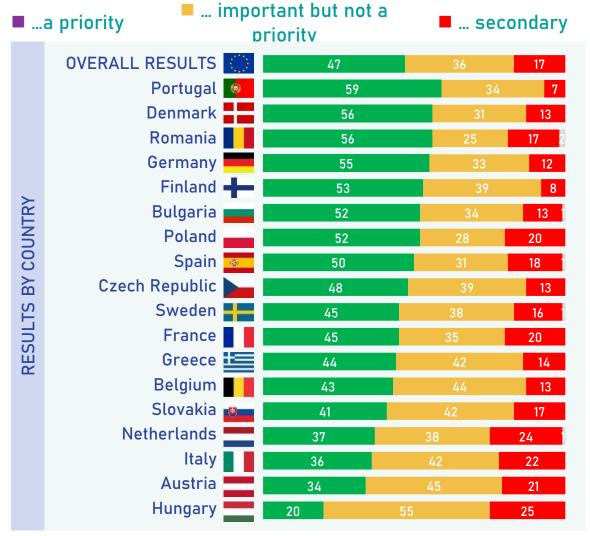
Question: For each of the following issues concerning the European Union, would you say it is...? (Question asked to the entire sample) Fight against climate change

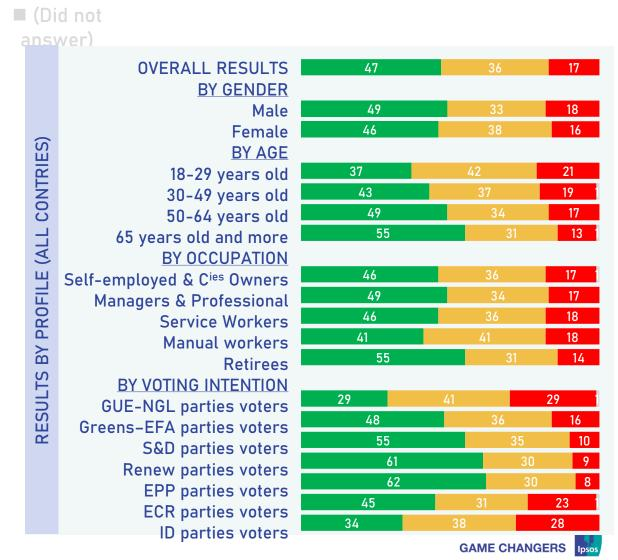




THE IMPORTANCE OF THE CONSTRUCTION OF A EU DEFENSE

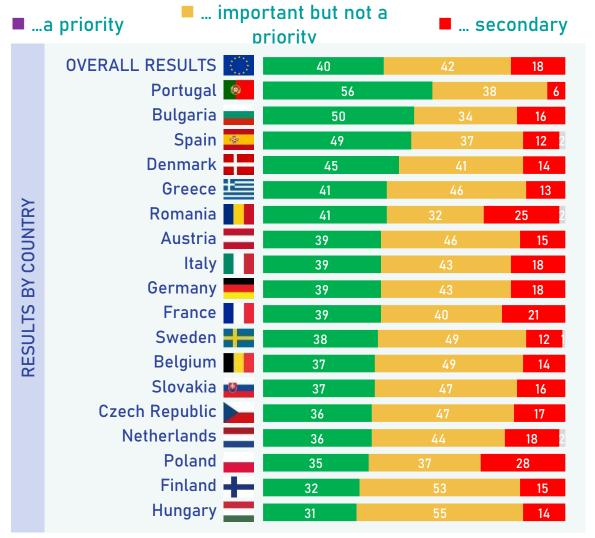
Question: For each of the following issues concerning the European Union, would you say it is...? (Question asked to the entire sample) Construction of a common European defense

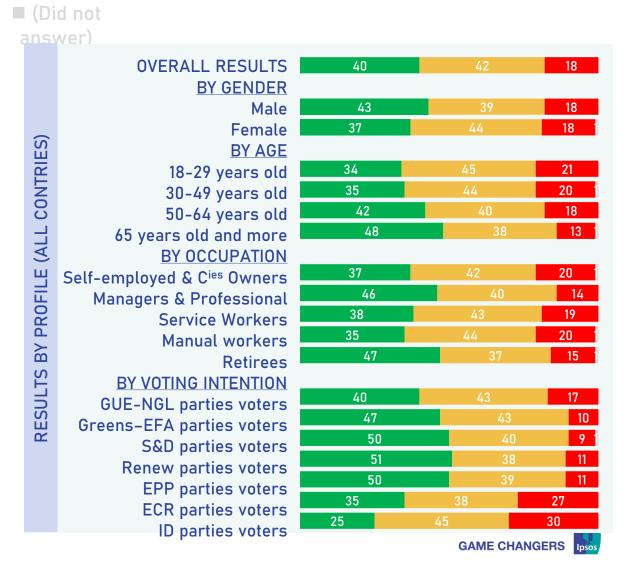




THE IMPORTANCE OF INCREASING THE EU'S INTERNATIONAL WEIGHT

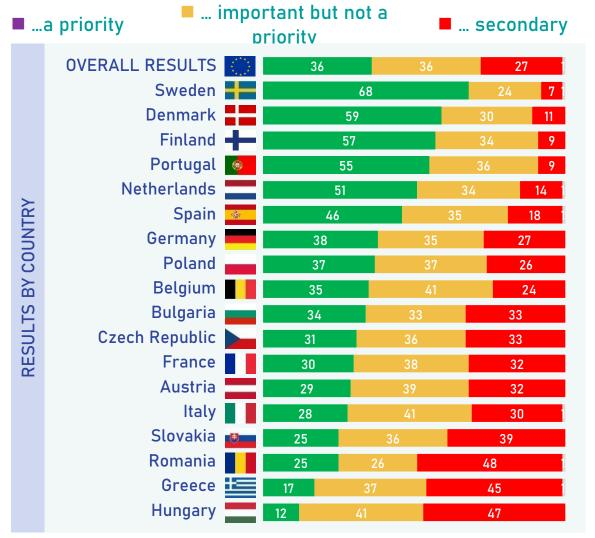
Question: For each of the following issues concerning the European Union, would you say it is...? (Question asked to the entire sample) Strengthening the weight of the European Union in international affairs

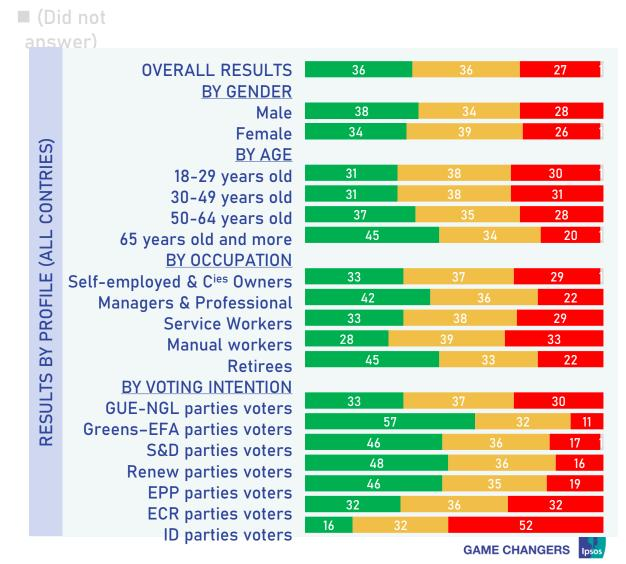




THE IMPORTANCE OF AID TO UKRAINE

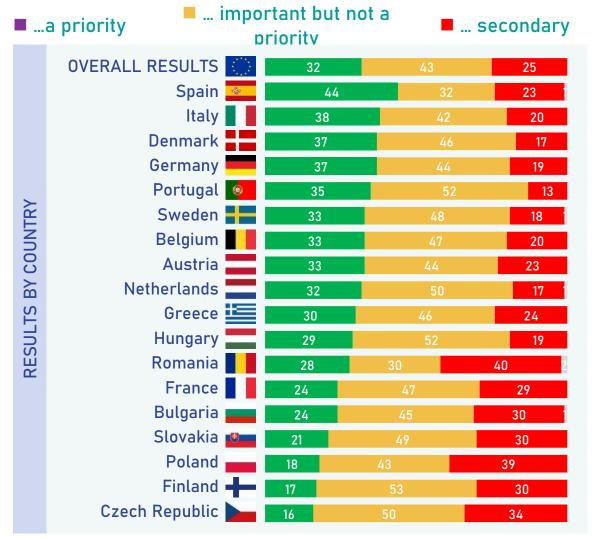
Question : For each of the following issues concerning the European Union, would you say it is...? (Question asked to the entire sample) Aid to Ukraine

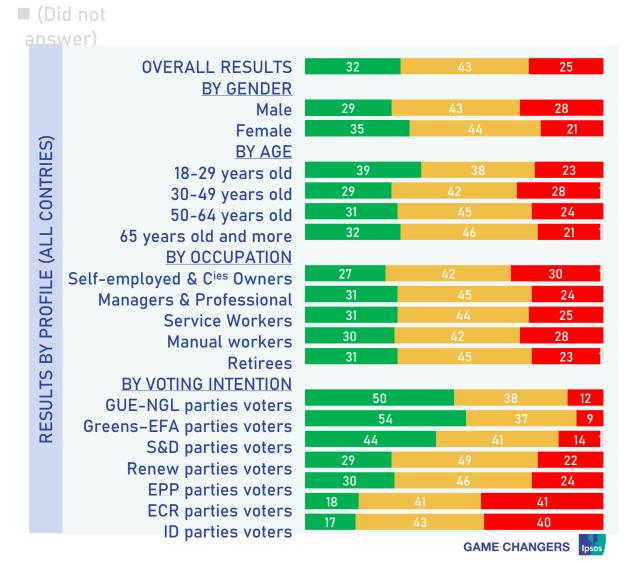




THE IMPORTANCE OF PROTECTING MINORITIES

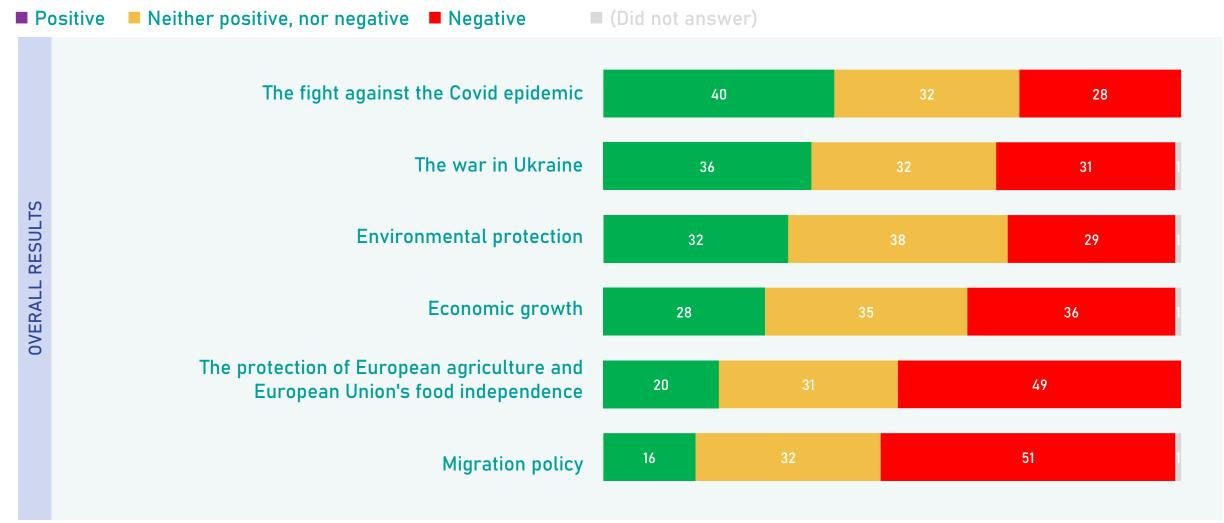
Question: For each of the following issues concerning the European Union, would you say it is...? (Question asked to the entire sample) Protection of minorities (ethnic, religious, sexual, etc)





THE IMPACT OF THE EUROPEAN UNION ON VARIOUS ISSUES

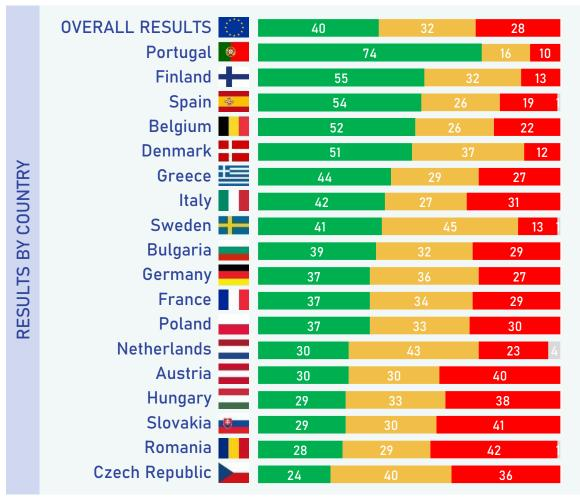
Question: Would you say that over the past few years, the European Union has had a positive, negative or neither positive nor negative impact on...? (Question asked to the entire sample)

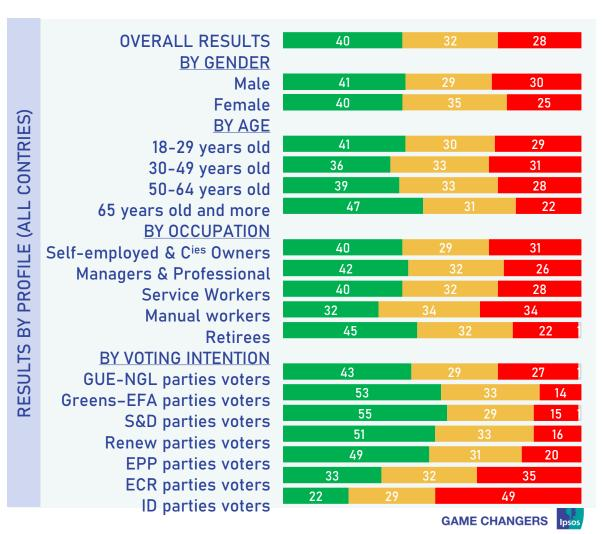


THE IMPACT OF THE EU ON THE FIGHT AGAINST COVID

Question: Would you say that over the past few years, the European Union has had a positive, negative or neither positive nor negative impact on...? (Question asked to the entire sample)

The fight against the Covid epidemic ■ Positive ■ Neither positive, nor negative ■ Negative ■ (Did not answer)

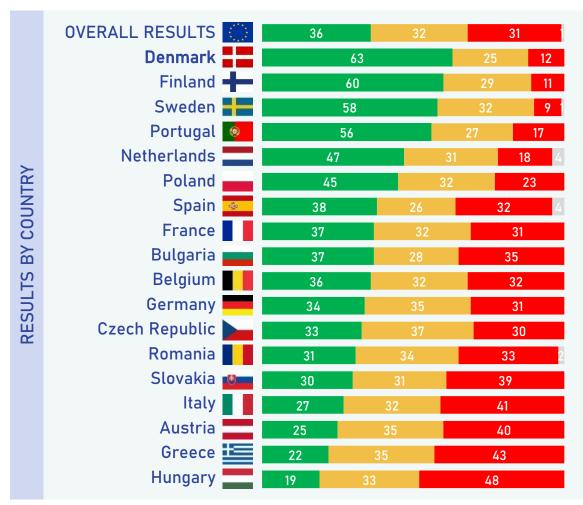


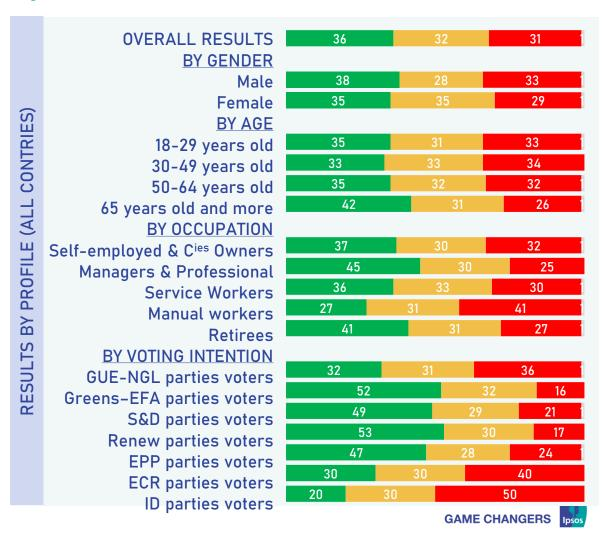


THE IMPACT OF THE EU ON THE WAR IN UKRAINE

Question: Would you say that over the past few years, the European Union has had a positive, negative or neither positive nor negative impact on...? (Question asked to the entire sample)

The war in Ukraine ■ Positive ■ Neither positive, nor negative ■ Negative ■ (Did not answer)

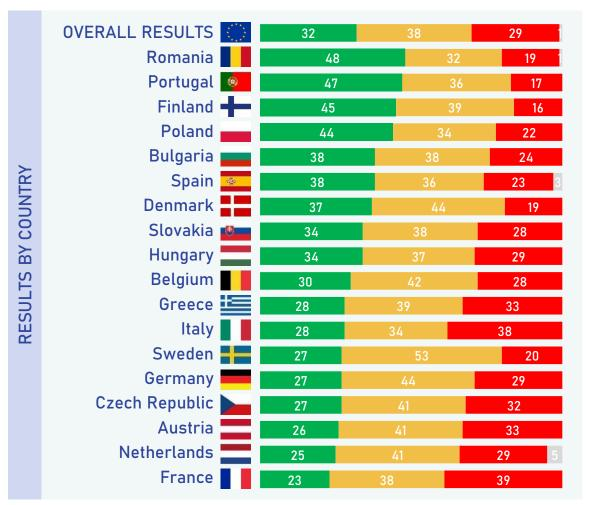


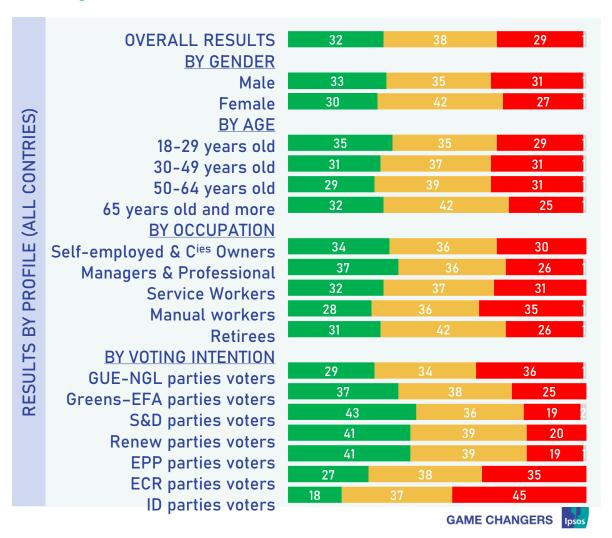


THE IMPACT OF THE EU ON ENVIRONMENTAL PROTECTION

Question: Would you say that over the past few years, the European Union has had a positive, negative or neither positive nor negative impact on...? (Question asked to the entire sample)

Environmental protection ■ Positive ■ Neither positive, nor negative ■ Negative ■ (Did not answer)

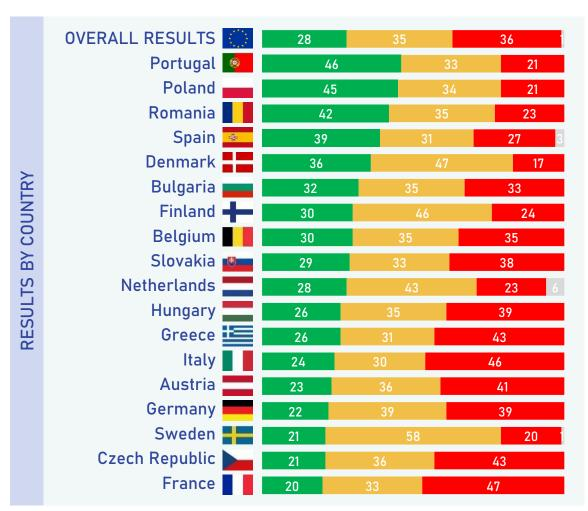


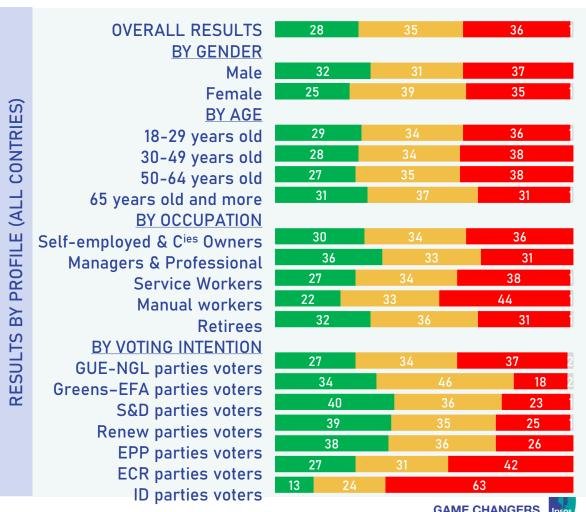


THE IMPACT OF THE EU ON THE ECONOMIC GROWTH

Question: Would you say that over the past few years, the European Union has had a positive, negative or neither positive nor negative impact on...? (Question asked to the entire sample)

Economic growth ■ Positive ■ Neither positive, nor negative ■ Negative ■ (Did not answer)





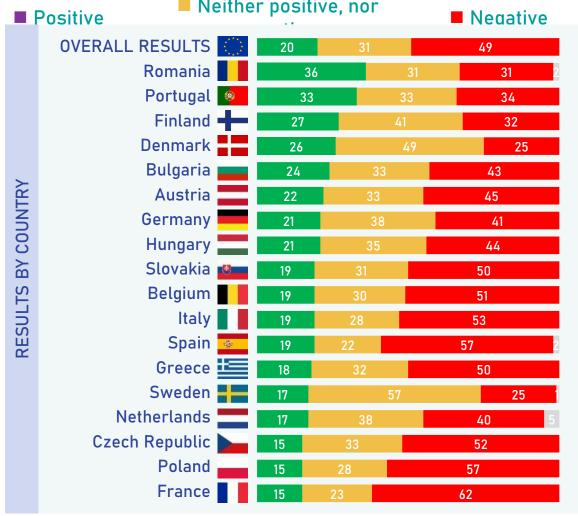
THE IMPACT OF THE EU ON THE EU'S FOOD INDEPENDENCE

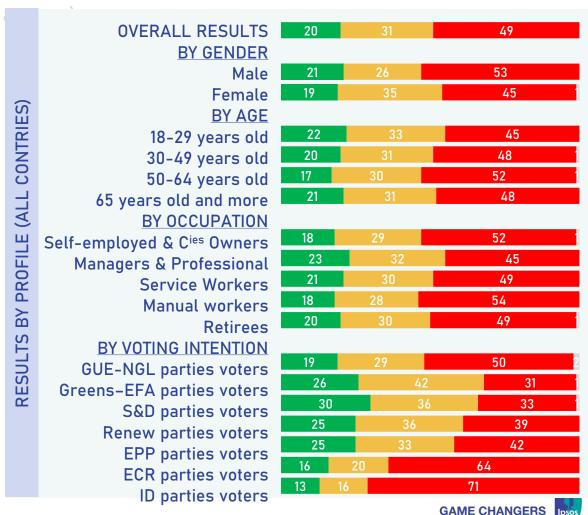
Question: Would you say that over the past few years, the European Union has had a positive, negative or neither positive nor negative impact on...? (Question asked to the entire sample)

The protection of European agriculture and the European Union's food independence

Neither positive, nor

Negative

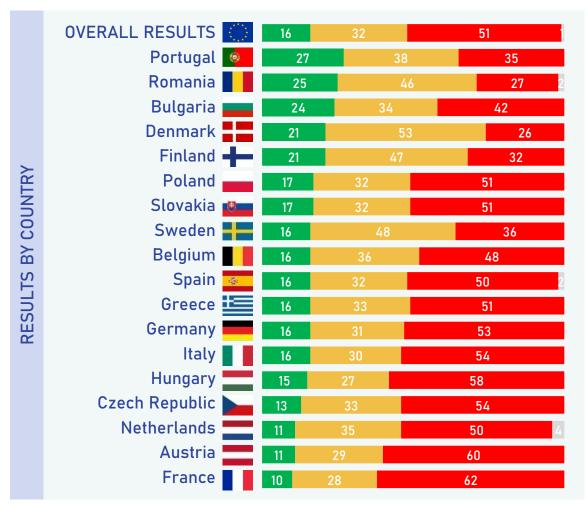


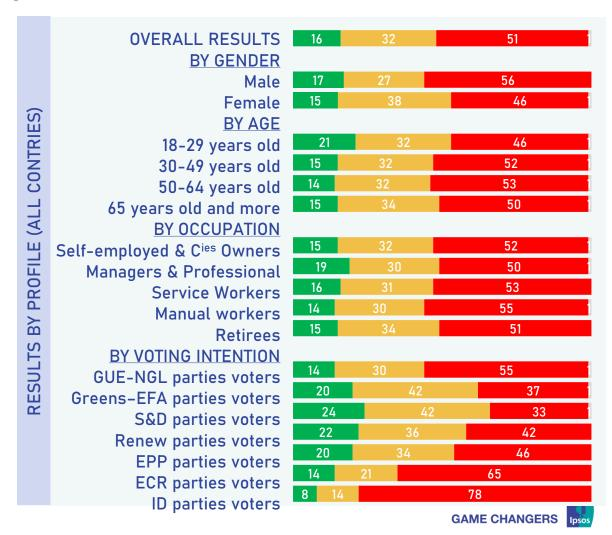


THE IMPACT OF THE EU ON THE MIGRATION POLICY

Question: Would you say that over the past few years, the European Union has had a positive, negative or neither positive nor negative impact on...? (Question asked to the entire sample)

Migration policy ■ Positive ■ Neither positive, nor negative ■ Negative ■ (Did not answer)



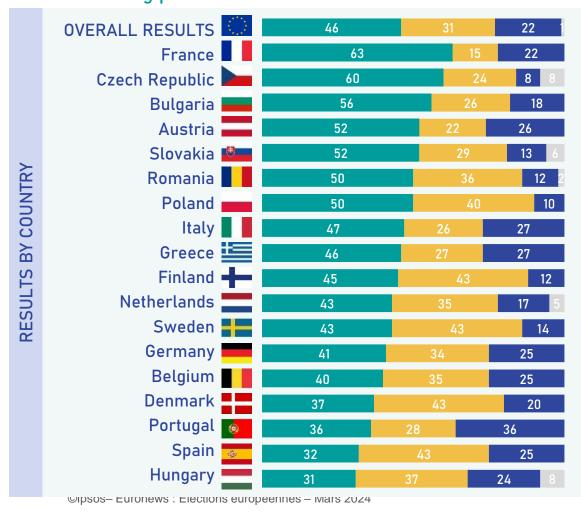


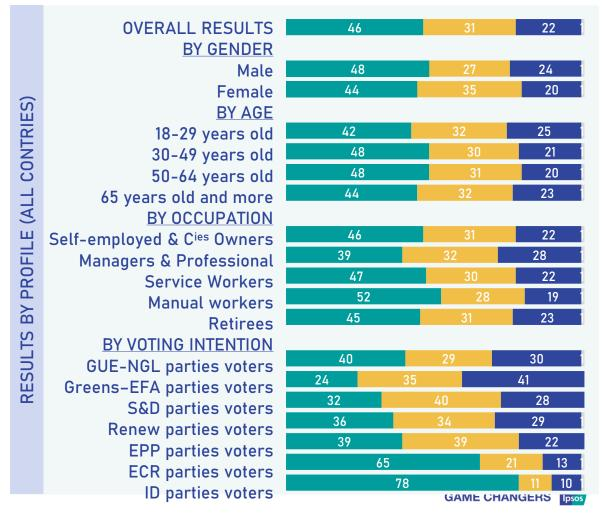
THE BEST OPTION TO FACE THE MAJOR CHALLENGES AHEAD

Question: In your opinion, which of the following would be the best solution to face the major challenges ahead? (Question asked to the entire sample)

■ Strengthen <country surveyed>'s ■ Maintain the same distribution of powers between decision-making powers the European Union and <country surveyed>

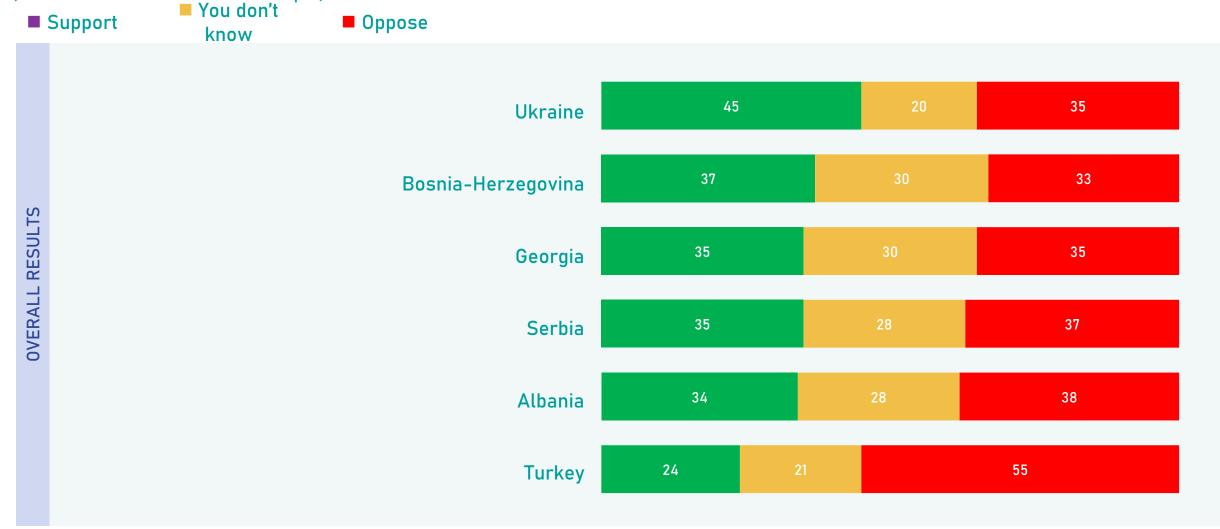
■ Strengthen the decisionmaking powers of the European





OPINION ON THE POSSIBILITY TO ENLARGE THE EU TO NEW COUNTRIES

Question: In the years to come, would you support or oppose the enlargement of the European Union to include the following countries? (Question asked to the entire sample)

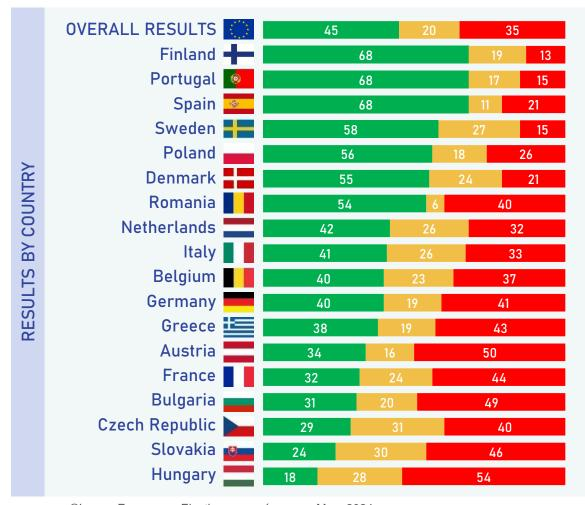


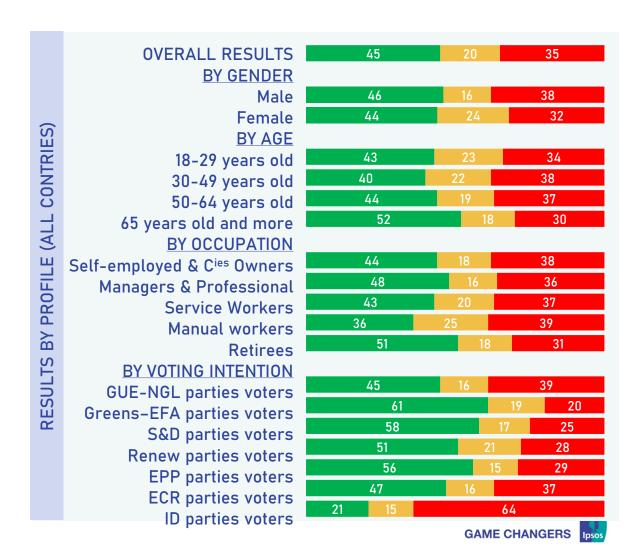
OPINION ON THE POSSIBILITY TO ENLARGE THE EU TO INCLUDE UKRAINE

Question: In the years to come, would you support or oppose the enlargement of the European Union to include the following countries?

(Question asked to the entire sample) ■ You don't **Ukraine** ■ **Support**





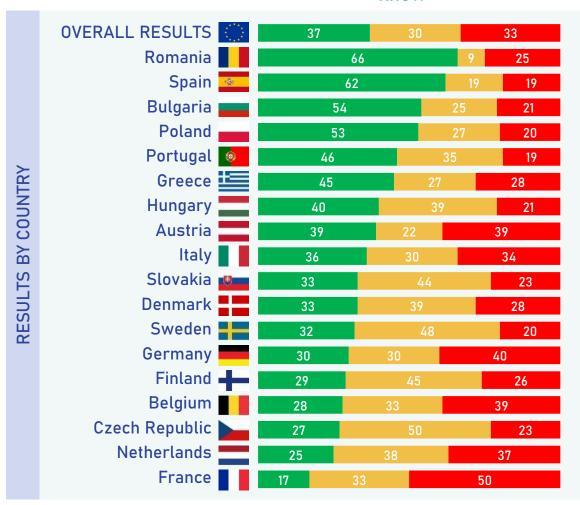


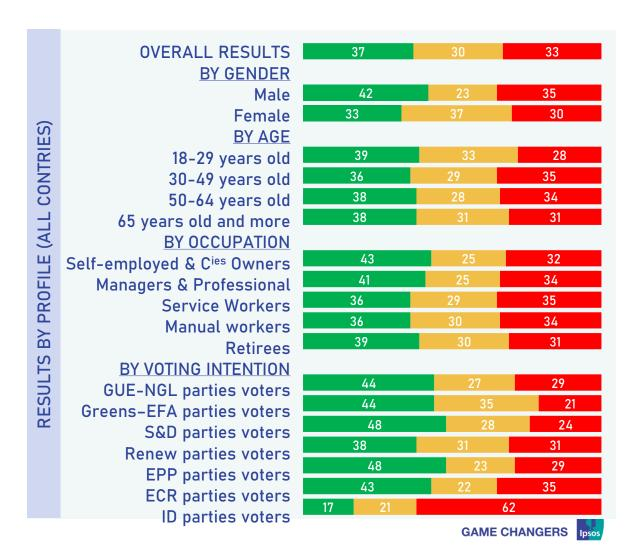
OPINION ON THE POSSIBILITY TO ENLARGE THE EU TO INCLUDE BOSNIA-HERZEGOVINA

Question: In the years to come, would you support or oppose the enlargement of the European Union to include the following countries?

(Question asked to the entire sample)

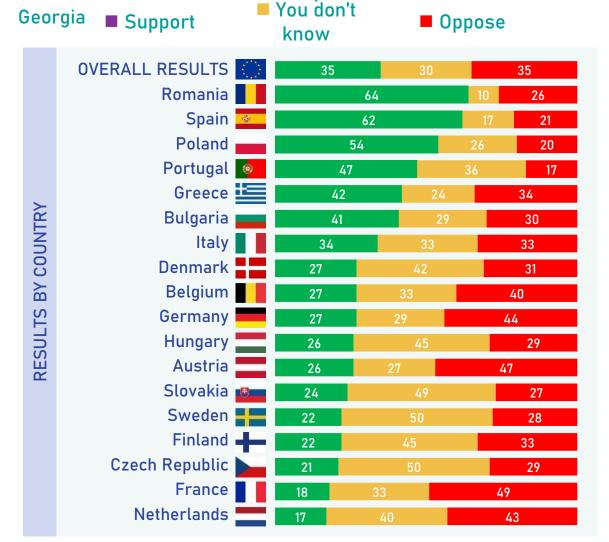
Bosnia-Herzegovina ■ Support ■ You don't know ■ Oppose

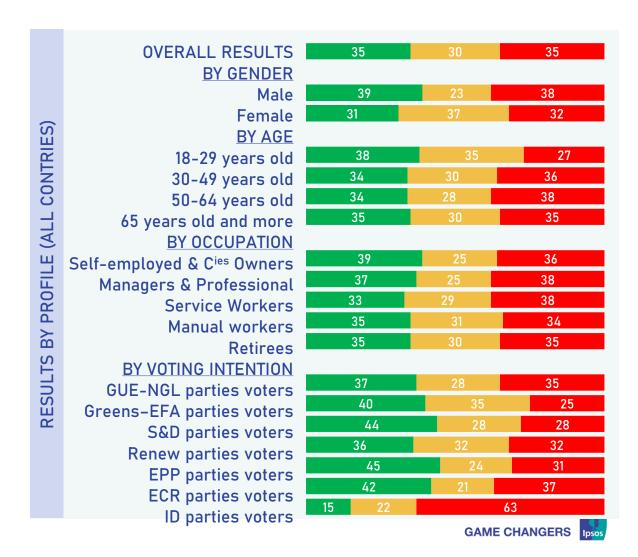




OPINION ON THE POSSIBILITY TO ENLARGE THE EU TO INCLUDE GEORGIA

Question: In the years to come, would you support or oppose the enlargement of the European Union to include the following countries? (Question asked to the entire sample)



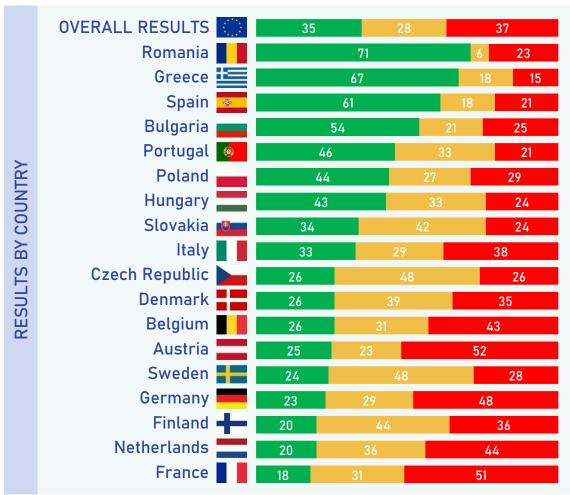


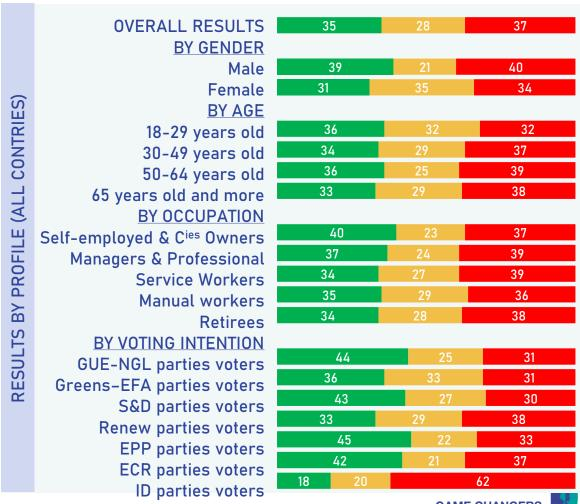
OPINION ON THE POSSIBILITY TO ENLARGE THE EU TO INCLUDE SERBIA

Question: In the years to come, would you support or oppose the enlargement of the European Union to include the following countries?

(Question asked to the entire sample)

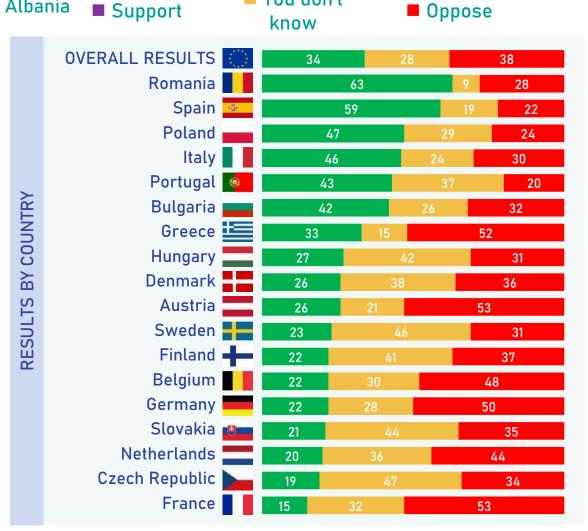


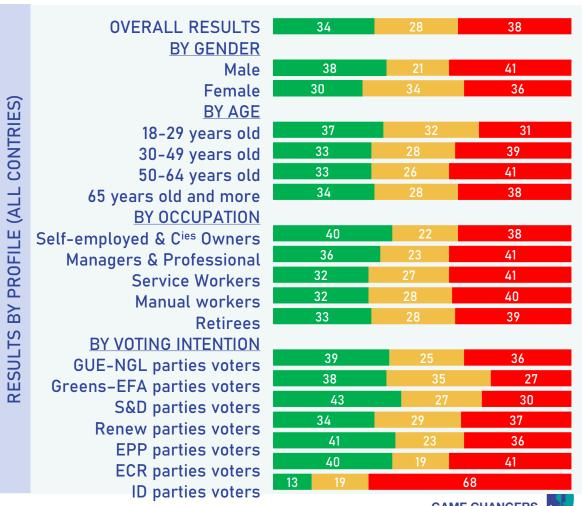




OPINION ON THE POSSIBILITY TO ENLARGE THE EU TO INCLUDE ALBANIA

Question: In the years to come, would you support or oppose the enlargement of the European Union to include the following countries? (Question asked to the entire sample) ■ You don't



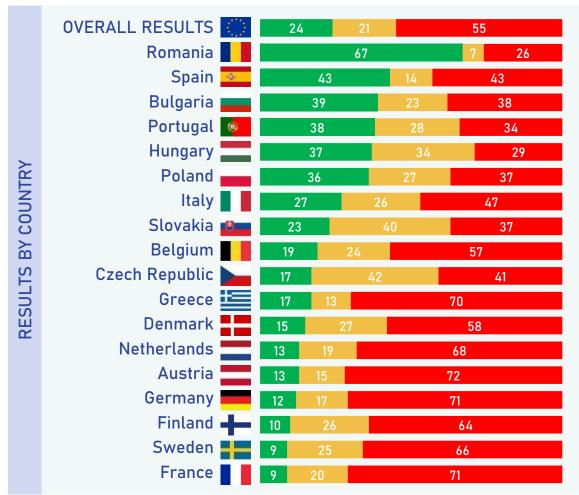


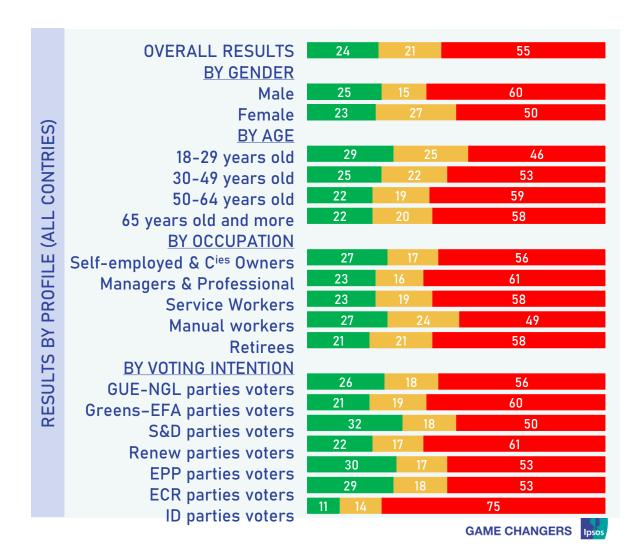
Albania

OPINION ON THE POSSIBILITY TO ENLARGE THE EU TO INCLUDE TURKEY

Question: In the years to come, would you support or oppose the enlargement of the European Union to include the following countries? (Question asked to the entire sample)



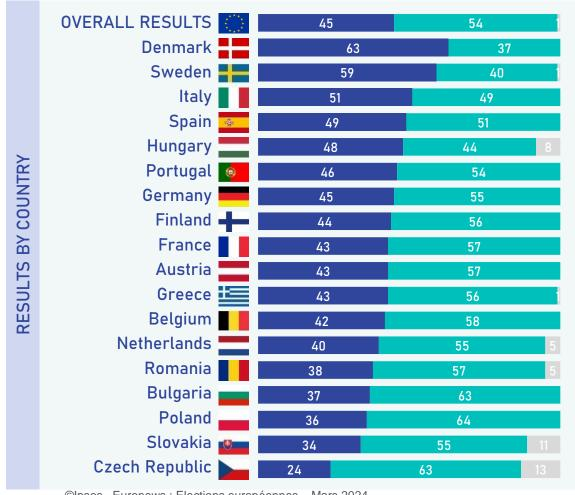


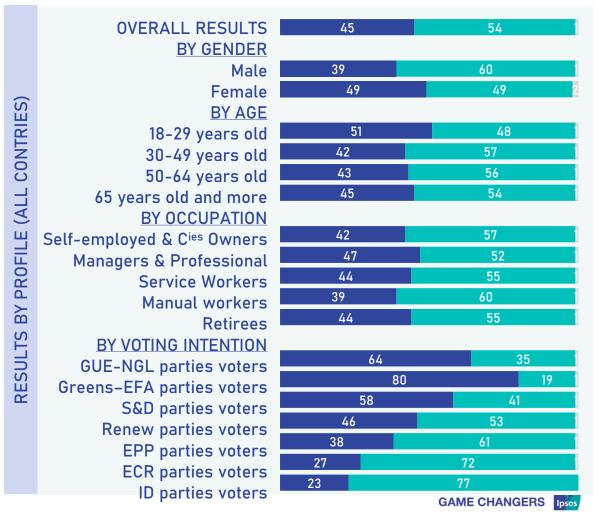


THE PRIORITY BETWEEN CLIMATE AND PURCHASING POWER

Question: And which of the following opinions do you feel closest to? In the coming years, the European Union must give priority... (Question asked to the entire sample)

- To implementing strong measures to combat climate change, even if it may have a negative impact on the purchasing power of European citizens
- To improving the purchasing power of European citizens, even if it means delaying measures to combat climate change

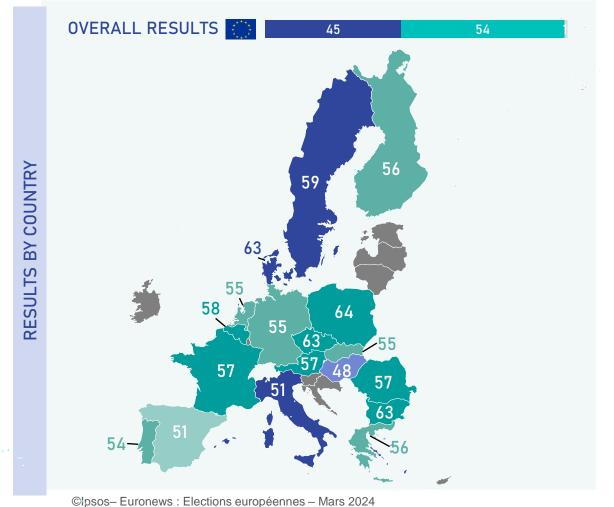


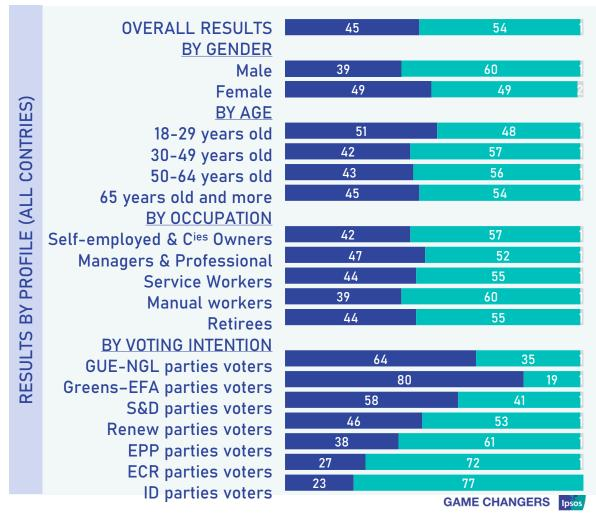


THE PRIORITY BETWEEN CLIMATE AND PURCHASING POWER

Question: And which of the following opinions do you feel closest to? In the coming years, the European Union must give priority... (Question asked to the entire sample)

- To implementing strong measures to combat climate change, even if it may have a negative impact on the purchasing power of European citizens
- To improving the purchasing power of European citizens, even if it means delaying measures to combat climate change

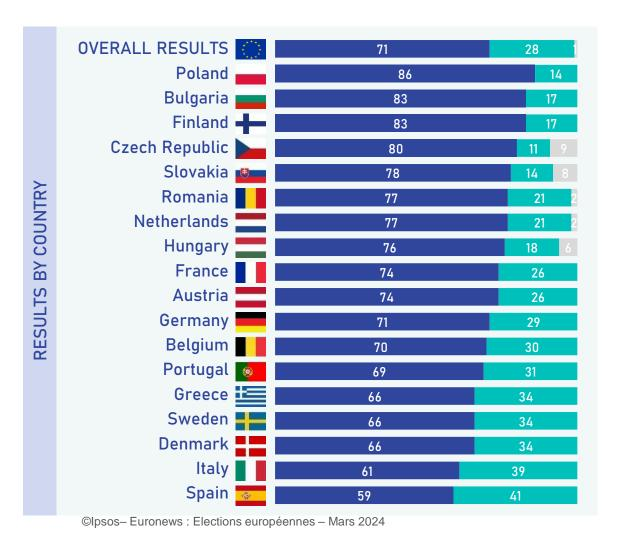


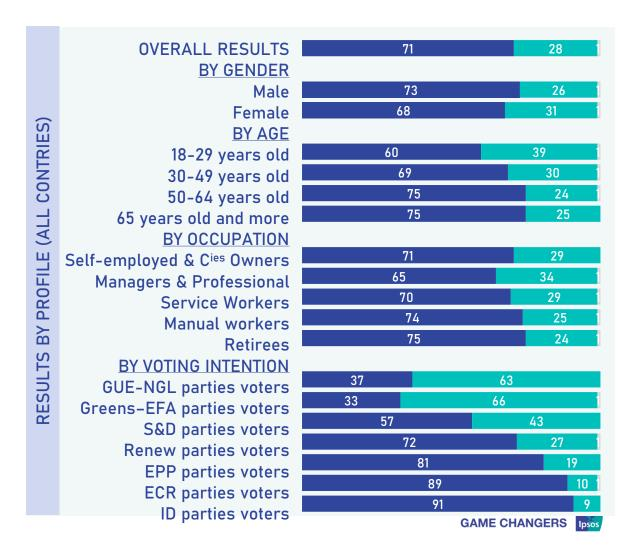


OPINION ON IMMIGRATION POLICY PRIORITIES

Question: In the coming years, the European Union must give priority... (Question asked to the entire sample)

- To strengthening border controls and combating illegal immigration
- To a policy of welcoming immigrants in the name of humanist values

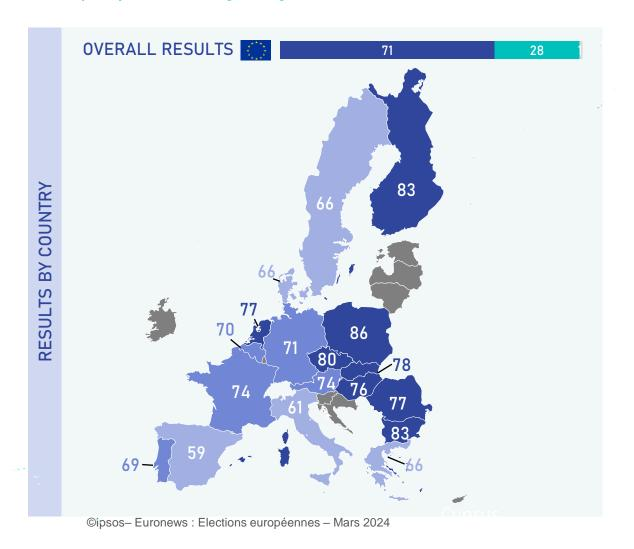


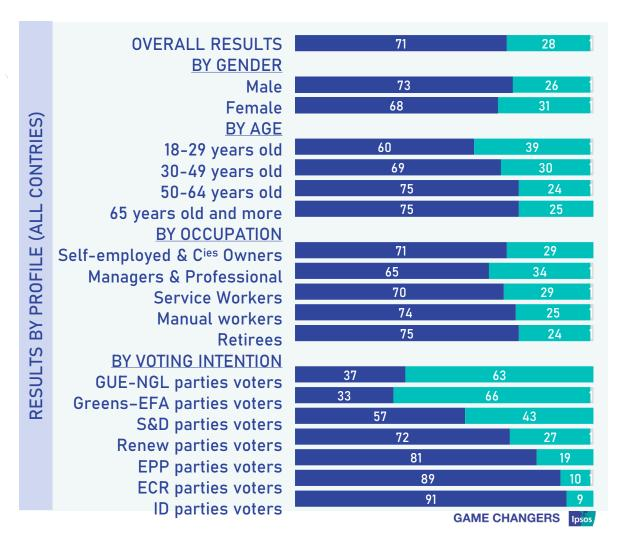


OPINION ON IMMIGRATION POLICY PRIORITIES

Question: In the coming years, the European Union must give priority... (Question asked to the entire sample)

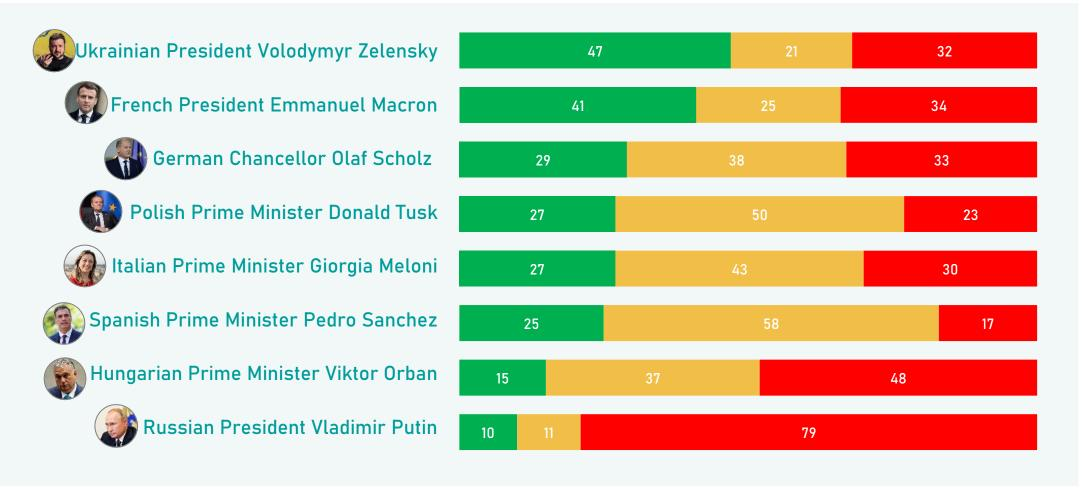
- To strengthening border controls and combating illegal immigration
- To a policy of welcoming immigrants in the name of humanist values





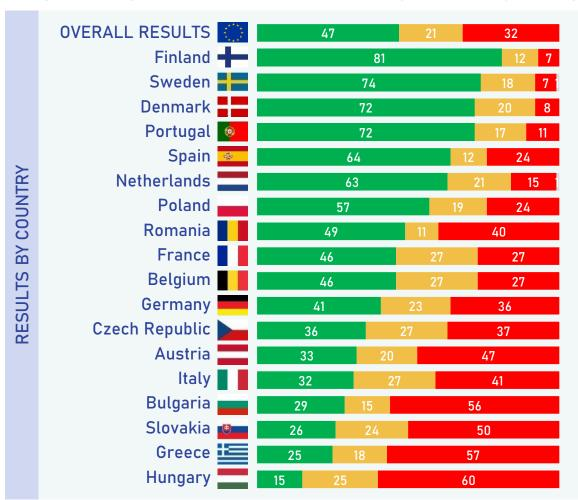
OPINION ON EUROPE'S MAIN NATIONAL LEADERS

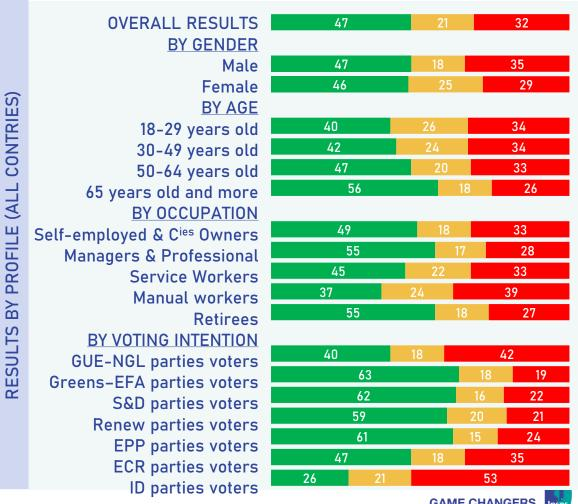
Question: Do you have a positive or negative opinion of each of the following people? (Question asked to the entire sample)



OPINION ON UKRAINIAN PRESIDENT VOLODYMYR ZELENSKY

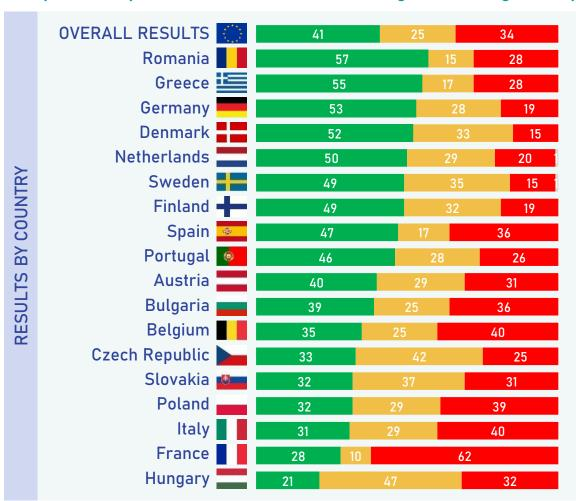
Question: Do you have a positive or negative opinion of each of the following people? (Question asked to the entire sample) Ukrainian President Volodymyr Zelensky

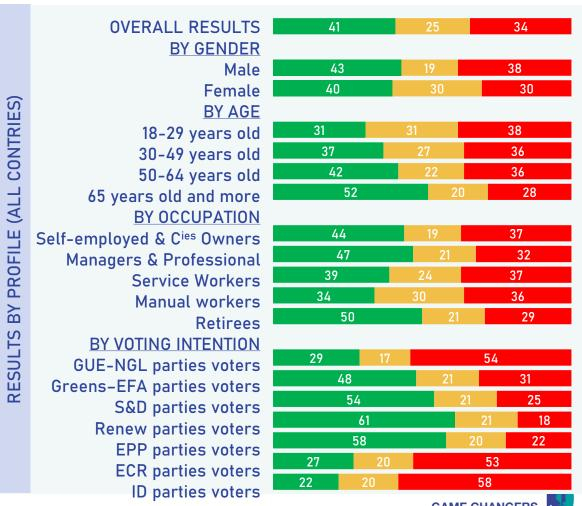




OPINION ON FRENCH PRESIDENT EMMANUEL MACRON

Question: Do you have a positive or negative opinion of each of the following people? (Question asked to the entire sample) French President Emmanuel Macron



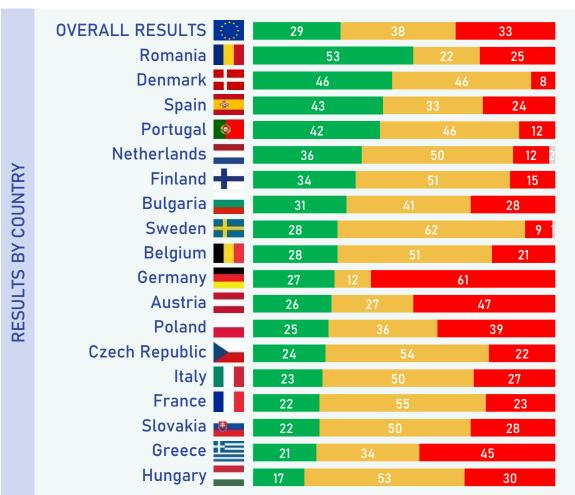


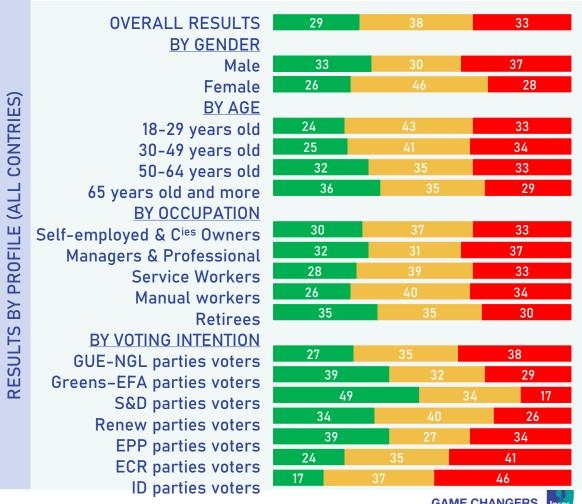
OPINION ON GERMAN CHANCELLOR OLAF SCHOLZ



Question: Do you have a positive or negative opinion of each of the following people? (Question asked to the entire sample) German Chancellor Olaf Scholz

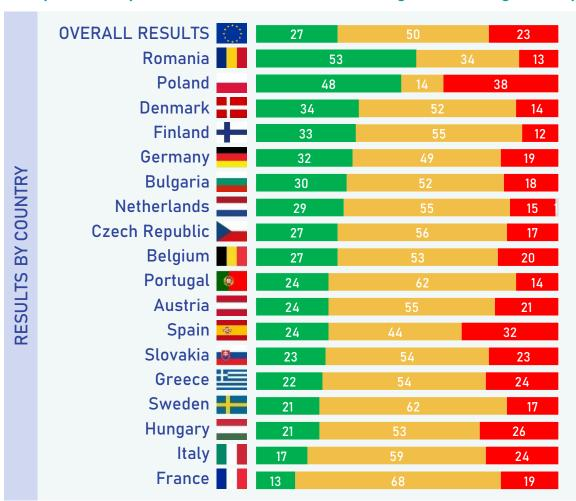


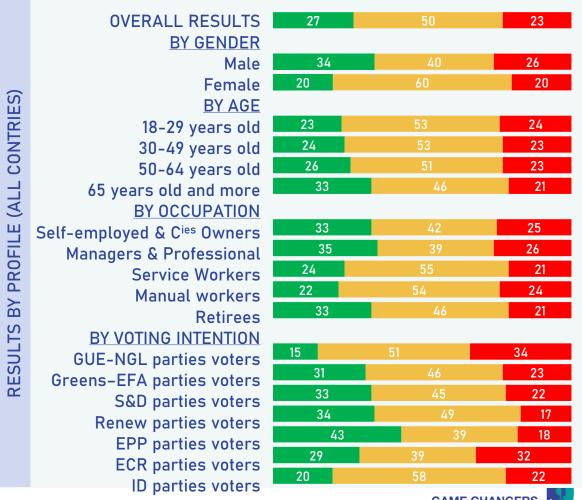




OPINION ON POLISH PRIME MINISTER DONALD TUSK

Question: Do you have a positive or negative opinion of each of the following people? (Question asked to the entire sample) Polish Prime Minister Donald Tusk

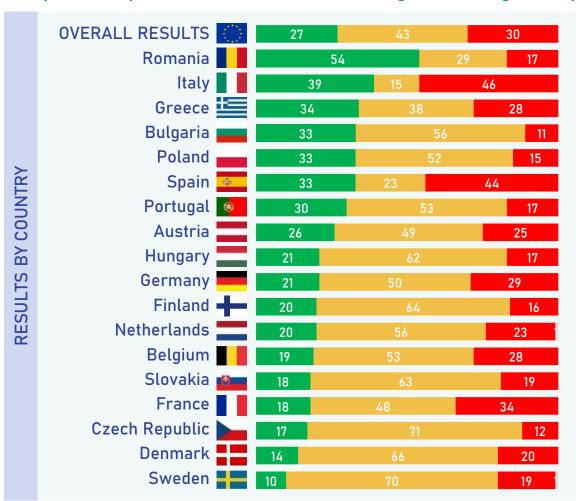


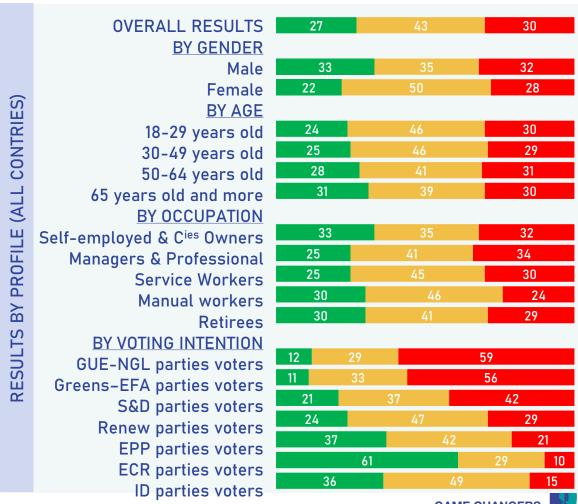


OPINION ON ITALIAN PRIME MINISTER GEORGIA MELONI



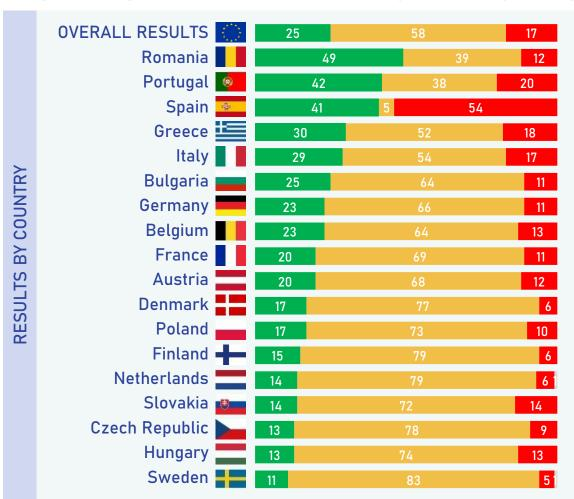
Question: Do you have a positive or negative opinion of each of the following people? (Question asked to the entire sample) Italian Prime Minister Giorgia Meloni

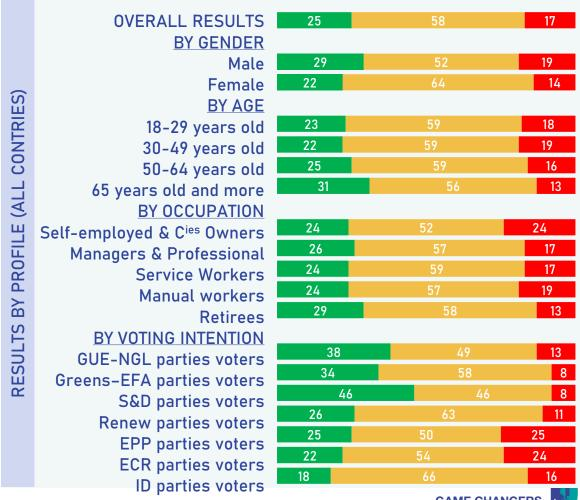




OPINION ON SPANISH PRIME MINISTER PEDRO SANCHEZ

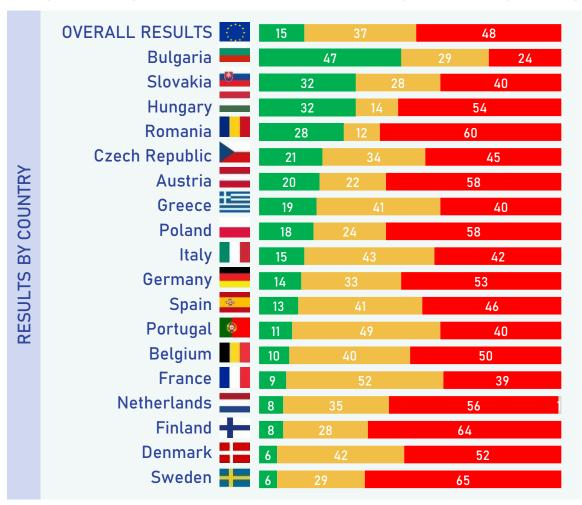
Question: Do you have a positive or negative opinion of each of the following people? (Question asked to the entire sample) Spanish Prime Minister Pedro Sanchez

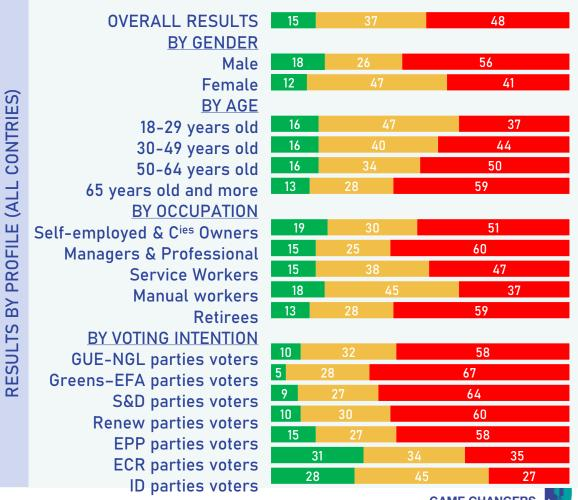




OPINION ON HUNGARIAN PRIME MINISTER VIKTOR ORBAN

Question: Do you have a positive or negative opinion of each of the following people? (Question asked to the entire sample) Hungarian Prime Minister Viktor Orban

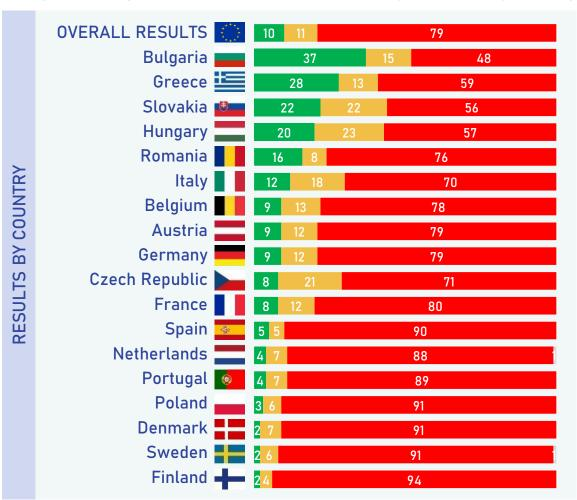


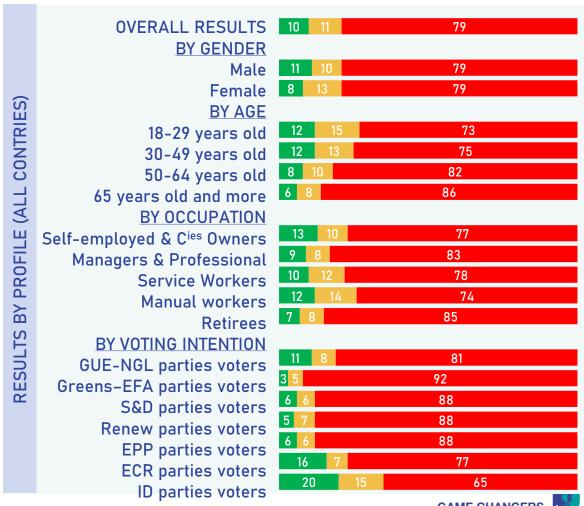


OPINION ON RUSSIAN PRESIDENT VLADIMIR PUTIN



Question: Do you have a positive or negative opinion of each of the following people? (Question asked to the entire sample) Russian President Vladimir Putin





Appendix



METHODOLOGY

This survey was conducted in 18 countries among representative samples of the population of voting age in each country. It was completed with documentary research for the remaining 9 countries of the European Union in order to represent the seats projection.

The countries surveyed represent 96% of the population of the European Union and 89% of the seats in the European Parliament (640 over 720). A total of 25 916 individuals were interviewed between February 23th and March 5th online and by telephone. Representativeness of the samples was ensured by the quota method.

In this instance, with regard to this study, with a confidence interval at 95%, The margins of vary as follows:

Upper Limit Actual Figure			Lower limit						
	OV <u>Ę</u> RAL	_L ŞAMF	PLE ₀ (25 9	16 įņterv	riews)	70%	90%	95%	99%
Upper Limit	1,1%	5,3%	10,4%	20,5%	50,6%	70,6%	90,4%	95,3%	99,1%
Actual Figure	1%	5%	10%	20%	50%	70%	90%	95%	99%
Lower limit	0,9%	4,7%	9,6%	19,5%	49,4%	69,4%	89,6%	94,7%	98,9%
Upper Limit	Actual Figure		Lower limit						
	1%	5%	10%	20%	50%	70%	90%	95%	99%
Upper Limit	t 1,6%	6,4%	11,9%	22,5%	53,1%	72,9%	91,9%	96,4%	99,6%
Actual Figu	re 1%	5%	10%	20%	50%	70%	90%	95%	99%
NAMON	IAL SAM	PLE 5 %(9	70 interv	/iews∘mi	nim#um)	67,1%	88,1%	93,6%	98,4%

0	0				
	1				
	5)	SEATS IN EUROPEAN PARLIAMENT	%	NUMBER OF INTERVIEWS	METHODOLOGY
Germany		96	13%	3000*	Online + telephone*
France		81	11%	2000	Online
Italy		76	11%	1503	Online + telephone
Spain	泰	61	8%	2000	Online + telephone
Poland		53	7%	1000	Telephone
Romania		33	5%	970	Telephone
Netherlands		31	4%	1896	Online
Belgium		22	3%	1500	Online
Czech Republic		21	3%	1517	Online
Greece		21	3%	1000	Online
Hungary		21	3%	1025	Online
Portugal	•	21	3%	2000*	Online
Sweden	+	21	3%	1003	Online
Austria		20	3%	1000	Online
Bulgaria		17	2%	1000	Online
Denmark		15	2%	1000	Online
Finland		15	2%	1000	Online
Slovakia		15	2%	1502	Online

The weight of each country was then re-weighted in the overall results to reflect the demographic weight of the voting age population in each country. The overall results are therefore well representative of the EU population in these 18 countries.

^{* (}Germany) : Methodology used for the seats projection / For opinion questions, results are based on 2000 interviews online



OUR COMMITMENT

Professional codes, quality certification and data protection

Ipsos is a member of the following French and European professional Market Research and Opinion bodies:

- SYNTEC (www.syntec-etudes.com), French Union of Market Research companies
- ESOMAR (<u>www.esomar.org</u>) the European Society for Opinion and Market Research

Ipsos France is consequently committed to applying the ICC/ESOMAR code for opinion and market research. This code of conduct defines the ethical rules for Market Research professionals and sets out the protection offered to participants.

Ipsos France complies with the applicable laws. Ipsos has appointed a Data Protection Officer and has implemented a compliance plan to GDPR (Règlement (UE) 2016/679). For more information about the Ipsos Data Protection & Privacy Policy relative to personal data: https://www.ipsos.com/en/privacy-data-protection

The retention period applicable to interviewees' personal data be as follows, unless otherwise agreed with the client :

12 months upon Ad Hoc Study completion



3 years upon each wave completion of a Continuous Study.

Ipsos France has received ISO 20252: 2012 certification by AFNOR CERTIFICATION



This document was drawn up in accordance with these international Codes and Quality standards. The technical elements relative to the execution of the project are described in methodological approach or survey overview in the report.

 This project was carried out in accordance with these international Codes and Quality standards

